Leadership



Dr. Mike FloresChancellor of the Alamo Colleges District





LEADERSHIP

FORTUNE TOP GREATEST LEADERS 2018























FORTUNE TOP GREATEST LEADERS 2018













Establishing Goals

LEADERSHIP CYCLE



Building Trust



Working Toward A Cause



Preparing A New Generation

Vision

Alamo Colleges will be the best in the nation in Student Success and Performance Excellence

Mission

Empowering our diverse communities for success.

Values



Students First



Can-Do Spirit



Respect For All



Data-Informed



Community-Engaged

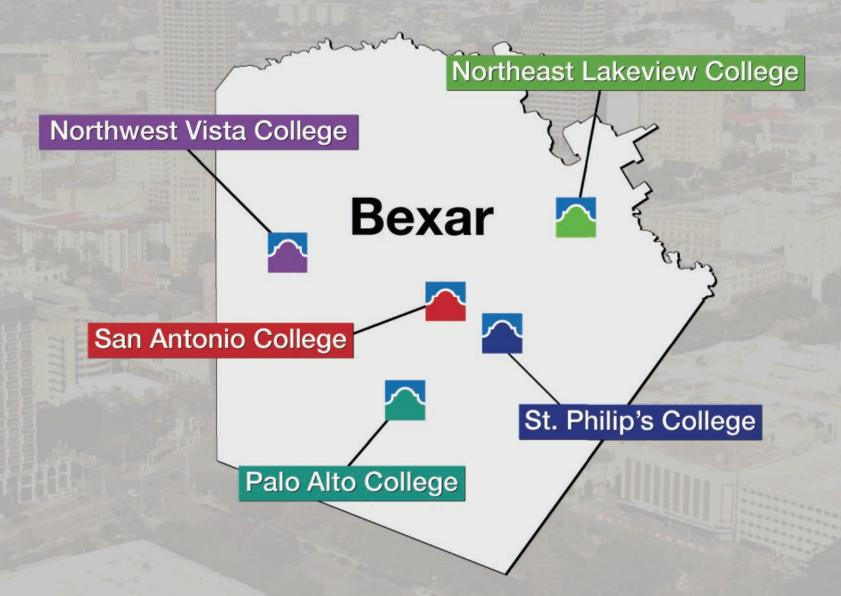


Collaboration







THE ALAMO COLLEGES FAMILY



BOARD OF TRUSTEES



Joe Alderete Jr. Vice-Chairman



Denver McClendon



Anna Uriegas Bustamante Marcello Casillas Secretary



Chair



Roberto Zárate




Dr. Gene Sprague



Dr. Yvonne Katz



Clint Kingsbery



Joe Jesse Sanchez **Assistant Secretary**



Monica Scraper Student Trustee







Student Success



Principle-Centered Leadership



Performance Excellence

Board Policy B.9.1



STUDENT SUCCESS PERFORMANCE MEASURES

√ Graduates

- √ Graduation Rates
- √Transfer Rates
- ✓ Retention Rates
- ✓ Course Completion Rates
- ✓ Productive Grade Rates
- ✓ Persistence Rates
- ✓ Employment Rates
- ✓ Licensure Pass Rates
- ✓ Success Rates In Developmental Education

Board Policy F.6.1

THEN and NOW

Taking a big step forward in student success

2005 - 2006	2017 - 2018	% Increase
50,166	60,692	21%
3,707	12,756	244%
60%	70.1%	17%
6%	24.7%	325.9%
9%	25.6%	197.7%
67%	80.2%	19.5%
80%	92.3%	15.5%
\$208,717,222	\$354,086,098	69.6%
71.9%	66.8%	-7.1%
AA / Aa2	AAA / AAA	
\$5,202,174	\$26,628,222	411.9%
	50,166 3,707 60% 6% 9% 67% 80% \$208,717,222 71.9% AA / Aa2	50,16660,6923,70712,75660%70.1%6%24.7%9%25.6%67%80.2%80%92.3%\$208,717,222\$354,086,09871.9%66.8%AA / Aa2AAA / AAA

Notes (*): Degrees conferred of 12,756 represents FY17 total as FY18 is still to be determined (summer term)

Student Profile

62% Hispanic

8% African-American

24% White

3% Asian

3% Other

57% Female

43% Male

19% Full-Time 81% Part-Time







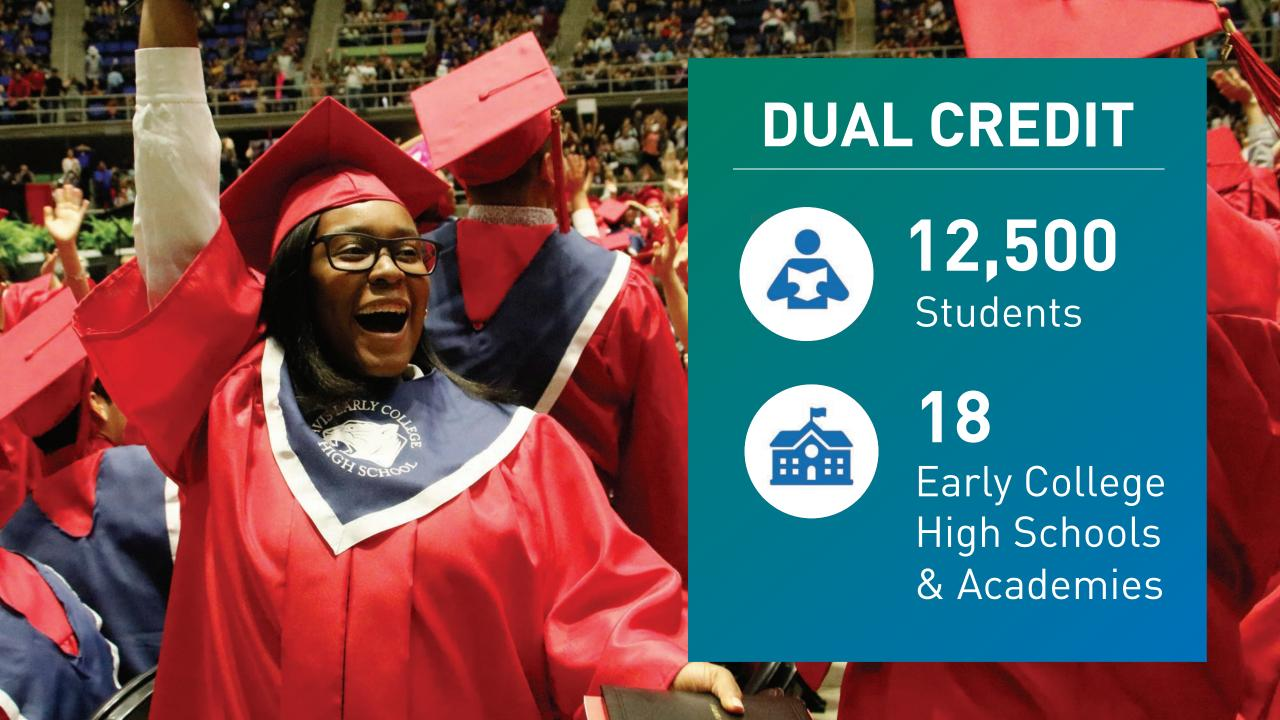
70% Receive Financial Aid



62% Underprepared Students

Total Enrollment 100,258















THE ASPEN) INSTITUTE COLLEGE EXCELLENCE PROGRAM





ALAMO COLLEGES DISTRICT Palo Alto College



ALAMO COLLEGES DISTRICT Northwest Vista College



ALAMO COLLEGES DISTRICT San Antonio College



ALAMO COLLEGES DISTRICT St. Philip's College





PERFORMANCE EXCELLENCE AWARDS







2012

NVC Receives
Baldrige Site Visit And
Best Practice Recognition

2016

2015

2014

2013



NLC Receives TAPE Pioneer Level Recognition



DSO Receives TAPE Award



PAC Receives
TAPE Award



2011

SPC Receives
TAPE Achievement
Level Recognition



SPC Receives TAPE Achievement Level Recognition

2017



2019



PAC Receives Baldrige Site Visit



SAC Receives TAPE Progress Level Recognition



NLC Receives TAPE Engagement Level Recognition



SPC Receives
TAPE Award



ACD Receives Baldrige Site Visit And National Quality Award



Establishing Goals

LEADERSHIP CYCLE



Building Trust



Working Toward A Cause



Preparing A New Generation

ALICIA MORENO

PALO ALTO COLLEGE ALUMNA & FORMER STUDENT TRUSTEE

"Several innovations implemented as part of the Baldrige process have helped me to succeed as a student and a leader. These include AlamoADVISE and the AlamoINSTITUTES, as well as the Student Leadership Institute and the Alamo Colleges' dedication to student success."



DORATHY TARPEH

ST. PHILIPS COLLEGE ALUMNA – NURSING PROGRAM

"I think the Alamo Colleges is the best thing that ever existed because they're here for a reason. They want the people in the community to get better so that they can give back to their community."

"It made it possible for a person like me, and it made my dream of becoming a nurse – a reality."



