ALAMO COLLEGES

QUARTERLY INVESTMENT REPORT AS REQUIRED BY THE PUBLIC FUNDS INVESTMENT ACT FOR PERIOD BEGINNING DECEMBER 1, 2014 AND ENDING FEBRUARY 28, 2015

Summary of Changes in Market Value for the Quarter:

	Total
Market Value 2-28-15	\$ 210,995,364
Market Value 11-30-14	\$ 133,659,710
Total Change in Market Value	\$ 77,335,653

Accrued income not included above: \$ 154,509

Market value above includes all investments, all interest and non-interest bank accounts per State Auditor's Office definition.

Noteworthy Items:

All Investment Officers are in compliance with required biennial PFIA training.

All Trustees are currently in compliance with required PFIA training.

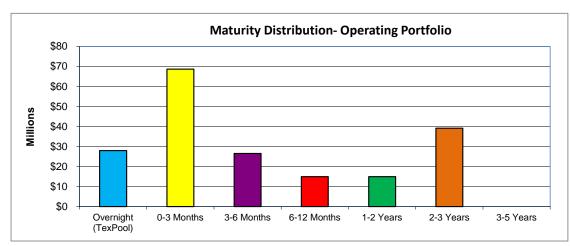
CERTIFICATIONS:

- (1) The Quarterly Investment Report presented as of February, 2015 is in compliance with Alamo Colleges' Investment Policy as adopted by the Board of Trustees of Alamo Colleges, as amended, on October 28, 2014
- (2) All funds have been invested in accordance with the investment strategies specified for each separate fund.

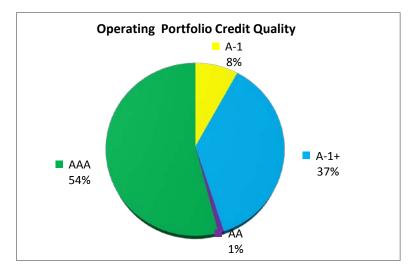
/s/	/s/				
Pamela K. Ansboury, CPA, M. Ed	Tracey Sulak Bedwell, CTP, MBA				
Associate Vice Chancellor, Finance & Fiscal Services	Treasurer				

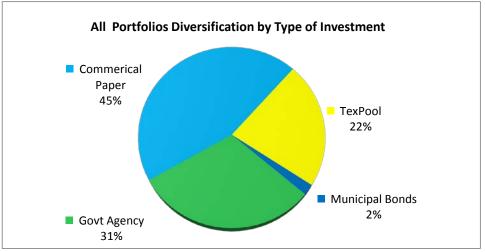
Alamo Colleges Investment Dashboard February 28, 2015

Operating Portfolio Statistics (including TexPool)								
Weighted Avg. Yield to Maturity	3.95%							
Weighted Avg. Days to Maturity 300								



Top Non-TexPool Holdings							
FFCB	\$	31,922,266					
FHLB		17,237,400					
U.S. Treasury		14,984,500					
J.P.Morgan Sec		14,982,575					
Univ of TX		12,000,000					
Vanderbilt Univ		10,997,360					
Exxon Mobil		9,999,850					
FNMA		9,986,500					
Stanford Univ		9,499,041					
Univ of Houston		7,000,000					
Univ of CA		6,998,908					
Princeton University		5,000,000					
At market value, excludes TexPool							





All information is at Market Value as of the report date.

"All Portfolios" consists of Operating, Debt/Construction/Other Funds, including TexPool overnight investments. Does not include Retainage or bank deposit accounts at Bank of America.

[&]quot;Operating Portfolio" is soley investments held for operations, including TexPool.

ALAMO COLLEGES DETAIL OF INVESTMENTS February 28, 2015

											Days to	Days to			
Settle Date	Sec. Type	Sec. Description	CPN	Mty Date	Next Call	Call Type	Par Value	Orig Cost	Book Value	Market Value	Mty	Call	YTM	YTW	Credit Ratings
Operating Investr															
02/12/14	AGCY CALL	FFCB	0.370	02/12/16		CONT	10,000,000.00	9,990,000.00	9,995,253.70	9,960,000.00		CONT	0.420	0.420	AA+ /Aaa /AAA
02/25/15	AGCY BULET	FFCB	0.550	08/17/16			5,000,000.00	5,004,740.00	5,004,686.70	5,001,500.00	536		0.486	0.486	AA+ /Aaa /AAA
03/26/13	AGCY CALL	FNMA	0.650	09/26/16	03/26/15	QRTLY	5,000,000.00	4,999,000.00	4,999,548.80	4,989,000.00	576	26	0.656	0.656	AA+ /Aaa /AAA
11/21/12	AGCY CALL	FNMA	0.750	02/21/17		QRTLY	5,000,000.00	5,000,000.00	5,000,000.00	4,997,500.00	724	82	0.750	0.750	AA+ /Aaa /AAA
01/28/15	AGCY CALL	FHLB	1.100	07/28/17		ONE TIME	5,000,000.00	5,000,000.00	5,000,000.00	5,011,500.00	881	150	1.100	1.100	AA+ /Aaa /AAA
08/28/14	AGCY CALL	FFCB	1.090	08/28/17	08/28/15	CONT	6,915,000.00	6,902,898.75	6,904,898.08	6,917,766.00	912	181	1.150	1.150	AA+ /Aaa /AAA
11/18/14	AGCY BULET	FFCB	1.125	09/22/17			10,000,000.00	10,033,500.00		10,043,000.00	937		1.005	1.005	AA+ /Aaa /AAA
12/21/12	AGCY CALL	FHLB	1.000	11/09/17	03/09/15		5,000,000.00	5,000,000.00	5,000,000.00	4,973,000.00	985	9	1.000	0.999	AA+ /Aaa /AAA
02/27/15	AGCY CALL	FHLB	1.180	11/27/17	08/27/15	QRTLY	7,250,000.00	7,250,000.00	7,250,000.00	7,252,900.00	1,003	180	1.180	1.180	AA+ /Aaa /AAA
02/02/15	CP - INT	Univ of TX		03/03/15			5,000,000.00	5,000,000.00	5,000,000.00	5,000,000.00	3		0.100	0.100	A1+ /P1 /F1+
02/13/15	CP - DISC	Exxon Mobil		03/05/15			10,000,000.00	9,999,611.11	9,999,922.20	9,999,850.00	5		0.070	0.070	A1+ /P1
11/25/14	CP - INT	Univ of TX		03/11/15			7,000,000.00	7,000,000.00	7,000,000.00	7,000,000.00	11		0.120	0.120	A1+ /P1 /F1+
12/12/14	CP - INT	Univ of Houston		03/12/15			7,000,000.00	7,000,000.00	7,000,000.00	7,000,000.00	12		0.150	0.150	A1+/P-1
01/13/15	CP - DISC	Stanford Univ		04/02/15			9,500,000.00	9,497,498.37	9,498,986.64	9,499,040.50	33		0.120	0.120	A-1+/P-1/F1+
01/12/15	CP - DISC	Univ of CA		04/14/15			7,000,000.00	6,996,958.89	6,998,545.54	6,998,908.00	45		0.170	0.170	A1+/P1/FI+
01/05/15	CP - INT	Princeton University		05/05/15			5,000,000.00	5,000,000.00	5,000,000.00	5,000,000.00	66		0.120	0.120	A1+ /P1
09/12/14	CP - DISC	Vanderbilt Univ		05/11/15			11,000,000.00	10,986,745.00	10,996,095.00	10,997,360.00	72		0.180	0.180	A1+ /P1 /F1+
11/19/14	CP - DISC	Wells Fargo & Co		05/18/15			5,000,000.00	4,994,250.00	4,997,508.35	4,998,115.00	79		0.230	0.230	A-1/P-1/F1+
12/15/14	CP - DISC	J.P.Morgan Sec		07/10/15			5,000,000.00	4,991,375.00	4,994,541.65	4,995,405.00	132		0.301	0.301	A-1/P-1/F1+
01/14/15	CP - DISC	J.P.Morgan Sec		08/11/15			10,000,000.00	9,980,841.67	9,985,058.30	9,987,170.00	164		0.331	0.331	A-1/P-1/F1+
12/17/14	CP - DISC	GE Capital Corp		08/14/15			5,000,000.00	4,990,666.67	4,993,544.45	4,993,935.00	167		0.281	0.281	A1+/ P1
12/18/12	MUNICIPAL	TX Trans Comm Hwy Impt Go	0.375	04/01/15			2,160,000.00	2,160,000.00	2,160,000.00	2,160,336.96	32		0.375	0.375	AAA/Aaa+AAA
01/16/14	MUNICIPAL	City of El Paso, TX	0.622	08/15/15			1,560,000.00	1,560,000.00	1,560,000.00	1,559,513.28	168		0.375	0.375	AA/Aa/AA
12/17/14	TREAS NOTE	U.S. Treasury	0.250	08/15/15			5,000,000.00	5,002,929.69	5,002,039.05	5,003,000.00	168		0.162	0.162	AA+ /Aaa /AAA
12/17/14	TREAS NOTE	U.S. Treasury	0.250	10/15/15			5,000,000.00	5,001,953.13	5,001,473.45	5,003,000.00	229		0.203	0.203	AA+ /Aaa /AAA
02/18/15	TREAS NOTE	U.S. Treasury	0.750	10/31/17			5,000,000.00	4,966,796.88	4,967,168.05	4,978,500.00	976		1.000	1.000	AA+ /Aaa /AAA
	LGIP	TexPool					27,984,701	27,984,701	27,984,701	27,984,701	1		0.044	0.044	AAAm
Total Operating							192,369,701	192,294,466	192,324,166	192,305,001	300		0.395	0.395	
Debt/Constructio	n/Other														
<u>Debty Construction</u>	LGIP	TexPool- Debt Service/Constr	ruction				15,437,299	15,437,299	15,437,299	15,437,299	1		0.044	0.044	AAAm
Total Debt/Cons	struction/Other						15,437,299	15,437,299	15,437,299	15,437,299					
Total Investment	c						207,807,000	207,731,765	207,761,465	207,742,300					
Total investments 207,007,000 207,731,703 207,742,300															
Retainage Accoun	nts for Construct	i <u>on</u> Money Market Deposit Acct.					1,194,245	1,194,245	1,194,245	1,194,245	1		0.070	0.070	FDIC/Collateral
Other Bank Depos	<u>sits</u> DDA	Bank Deposits					2,058,819	2,058,819	2,058,819	2,058,819	1		_	-	FDIC/Collateral
Total Investor	a/Dank Dan!t-	·						, ,		, ,					•
Total Investment	s, Bank Deposits	S					211,060,064	210,984,829	211,014,529	210,995,364					

ALAMO COMMUNITY COLLEGE DISTRICT Quarterly Investment Report (Including Deposits)

Investment or Deposit Type

February 28, 2015 Market Value

Publicly Traded Equity and Similar Investments		
Common Stock (U.S. and foreign stocks held in separately m by institution investment staff; exclude mutual or comming		
Equity/Stock Mutual Funds	ied fallas)	
Balanced Mutual Funds (where target allocation is > 50% equ	uities)	
"Commonfund" Equity Commingled Funds		
Other Equity Commingled Funds (if primarily invested in pul Preferred Stock	olicly traded equities)	
Other - list by type		
* **	y Traded Equity and Similar Investments	0
"Other" Investments - Other than Publicly Traded Equity a Real Estate (include direct ownership & investments in real		
REITs, or similar vehicles; include a portfolio of publicly tra		
allocation category rather than comprising part of a broadl	y diversified stock portfolio)	
Other Real Asset Investments (e.g. investments in infrastruc	ture funds)	
Private Equity Hedge Funds		
"Commonfund" Alternative Asset Commingled Funds (Real Es	state, Private Equity, Hedge Funds,	
Commodities, etc.)	4. 37.	
Annuities		
Commodities Collectibles		
Other - list by type		
Total "Other" Investments - Other than Pu	blicly Traded Equity & Debt Investments	0
Publicly Traded Debt & Similar Investments>1 year matur	ity	4 070 500
U.S. Government Securities ("Treasuries") U.S. Government Agency Securities ("Agencies")		4,978,500 49,186,166
Mortgage Pass-Throughs - "Agency"		17,100,100
Mortgage Pass-Throughs - "Private Label"		
Asset-Backed Securities (ABS) (other than mortgage-backed	l securities)	
Sovereign Debt (non-U.S.) Municipal Obligations		
Collateralized Mortgage Obligations (CMOs) - list below by c	ategory	
Interest Only Strips (IOs)	,	
Principal Only Strips (POs)		
Inverse Floaters Stated Final Maturity longer than 10 years		
Other CMOs - "Agency"		
Other CMOs - "Private Label"		
Corporate Obligations (U.S. or foreign companies) - list belo	ow by rating	
Highly Rated (AAA/AA or equivalent) Other Investment Grade (A/BBB or equivalent)		
High Yield Bonds (<bbb equivalent)<="" or="" td=""><td></td><td></td></bbb>		
Not Rated (NR)		
Fixed Income/Bond Mutual Funds (longer term; registered w		
Balanced Mutual Funds (where target allocation is > 50% bo "Commonfund" Fixed Income/Bond Commingled Funds	nds or other debt securities)	
Other Fixed Income/Bond Commingled Funds (primarily inve	ested in publicly traded debt securities;	
not registered with the SEC)	, ,	
GICs (Guaranteed Investment Contracts)		
Other - list by type	adad Daht 0 Cimilan Investments . 1	
Total Publicity Tra	aded Debt & Similar Investments >1 year	54,164,666
Short-Term Investments & Deposits		
U.S. Government Securities ("Treasuries")		10,006,000
U.S. Government Agency Securities ("Agencies") Bankers' Acceptances		9,960,000
Commercial Paper - A1/P1 (or equivalent)		86,469,784
Other Commercial Paper - lower rated		
Repurchase Agreements (Repos)		
Money Market Mutual Funds (registered with the SEC)	Funds (registered with the SEC)	
Short-Term Mutual Funds Other than Money Market Mutual F Public Funds Investment Pool Created to Function as a Mone		C. but "2a7-like")
TexPool (and TexPool Prime)	,	43,422,000
Other Public Funds Investment Pools Functioning as Money		
Other Investment Pools - Short-Term (not created to function Certificates of Deposit (CD) - Nonnegotiable	on as a money market mutual fund)	
Certificates of Deposit (CD) - Nonnegotiable Certificates of Deposit (CD) - Negotiable		
Bank Deposits		3,253,064
Cash Held at State Treasury		
Securities Lending Collateral Reinvestments (direct investments or share of	of pooled collateral)	2 740 050
Other - Municipal Debt < 1 year	otal Short-Term Investments & Deposits	3,719,850 156,830,698
•	TOTAL INVESTMENTS and DEPOSITS	210,995,364
	TOTAL EXCLUDING BANK DEPOSITS	207,742,300