ST. PHILIP'S COLLEGE



2002-2003 FACT BOOK

ST. PHILIP'S COLLEGE



2002-2003 FACT BOOK

Planning, Research and Effectiveness Department

TABLE OF CONTENTS

Prefaceiv		
COLLEGE PROFILE		
History1		
Mission Statement		
Certificate & Degree Programs		
Associate of Arts Degrees3		
Associate of Science Degrees3		
Associate of Applied Science Degrees4		
Certificate of Completion6		
High School Transition Programs8		
Transfer Programs9		
Accreditation and Affiliations		
Organizational Charts		
St. Philip's College12		
Academic Affairs		
Student Affairs14		
Administration, Southwest Campus15		
Divisions		
Arts & Sciences		
Applied Science & Technology16		
Continuing Education and Extended Services17		
Southwest Campus		
Institutional Resources		
Learning Resource Center19		
Instructional Technologies20		
Instructional Innovation Center		
Physical Facilities		
Acreage/Square Footage22		
Building Description24		

i

TABLE OF CONTENTS

ENROLLMENT TRENDS

Credit Programs:	
Fall Semesters 1993 – 2002	
Spring Semesters 1994 – 2002	
Summer Session I 1994 – 2003	
Summer Session II 1993 – 2002	
By Classification (Summary)30	
Gender31	
Ethnicity	
Age32	
Part-Time vs. Full Time34	
Day vs. Evening34	
Divisions	
Contact Hours36	
Distance Learning37	
Developmental Education37	
Continuing Education38	
STUDENT PROFILE	
GENERAL INFORMATION	
Gender, Ethnicity, Age, Major, Hours Enrolled, Day vs. Evening	
Top Ten	
Arts & Science Majors40	
Applied Science & Technology Majors40	
Feeder High Schools41	
Zip Codes of Residence41	
Counties of Residence42	
States of Residence	
Student Objective in Attending St. Philip's College43	
Intended Duration of Enrollment44	

TABLE OF CONTENTS

Academic Experience on Entry45	
Student Employment Status	
Financial Aid Awards	
Registration48	
ACADEMIC ACHIEVEMENT	
Graduation Degrees & Certificates Awarded, 2001 – 200249	
Graduates By Ethnicity, 2001 – 200249	
Degrees & Certificates Awarded, 1997-1998 to 2001-200250	
Grade Distribution	
Grade Distribution Trends, Fall Semesters 1998 – 2002	
Fall to Fall Retention by Ethnicity, 1996 – 2001	
Retention of First-Time, Full-Time Freshmen by Ethnicity, Fall 200153	
PERSONNEL PROFILE	
PERSONNEL PROFILE Employee Profile	
Employee Profile	
Employee Profile Full Time Employment by Gender & Classification	
Employee Profile Full Time Employment by Gender & Classification	
Employee Profile Full Time Employment by Gender & Classification	
Employee Profile Full Time Employment by Gender & Classification	
Employee Profile Full Time Employment by Gender & Classification	
Employee Profile Full Time Employment by Gender & Classification	
Employee Profile Full Time Employment by Gender & Classification	
Employee Profile Full Time Employment by Gender & Classification	

PREFACE

The St. Philip's College 2003 Fact Book is a compilation of statistical and descriptive information concerning St. Philip's College, its programs, enrollments, students, personnel and financials.

The document is designed to provide College administrators, faculty, the community and the Board of Trustees with accurate and consistent information about the college. 'Enrollment Trends' spans five to ten years. Other sections, such as 'Student Profiles', contain snapshot data of a particular population in a particular semester. Descriptive data is found in 'College Profile' and concerns programs and organizational structure.

Administrators, faculty and staff members will find this a good reference document for planning, preparing reports, and writing grant proposals.

Whenever possible, data contained herein comes from 'static' databases, i.e., from the standard reports submitted to the Texas Higher Education Coordinating Board (THECB), referred to as 'twelfth-class-day reported data'. This provides consistency over time and coincides closely with college data stored at the THECB for reimbursement purposes. Other data comes from 'live' databases in which periodic updating may take place and may change slightly depending upon the date the report was run. In all cases, the data source is shown under each table or chart.

As you use this document, you are encouraged to offer suggestions for improvement of future issues.

Maritha Burmeister, Ph.D. Director Institutional Planning, Research and Effectiveness March 2003

Contributors:

Compilation and Design:
Martha Ambrosio
Research Specialist

Data Resource:
Dennis Alejos
Senior Statistical Research
Specialist

Data Resource: Rhonda Johnson Statistical Research Specialist

St. Philip's College 1801 Martin Luther King Dr. San Antonio, TX 78203-2098 (210) 531-3200

Planning, Research & Effectiveness Department http://www.accd.edu/spc/iprdept/Home.html



HISTORY

St. Philip's College was founded in 1898 by Bishop James Steptoe Johnston of St. Philip's Episcopal Church of the West Texas Diocese. The school, which opened on March 1, 1896, began as a sewing class for high school girls with fewer than 20 students in a house located in the area known today as the historic La Villita area in downtown San Antonio.

Formed as a means of educating and training recently emancipated slaves in the post-Civil War era, the school rapidly expanded its mission and grew to become a vital resource in the local African American community. From 1898 to 1900, instruction at St. Philip's was directed by Mrs. Alice G. Cowen, a missionary.



In September 1902, Miss Artemisia Bowden, a teacher and daughter of a former slave, assumed leadership of the school. Under the direction of Miss Bowden over the ensuing 52 years, St. Philip's underwent monumental transformations, evolving from a parochial day school to an industrial school to a fully accredited two-year college offering a diverse curriculum. Changes included a move in 1917 from the school's original site to a new location just each of downtown and an affiliation with San Antonio College and the San Antonio Independent School District in 1942 that forever ended the college's era as a private institution.

Change came again in 1945 when St. Philip's College and San Antonio College formed the San Antonio Union Junior College District under the direction of a newly formed district board of trustees. In 1982, the district changed its name to the Alamo Community College District.

The college grew again in 1987 when Southwest Campus, formerly part of East Kelly Air Force Base, was designated as an official campus of St. Philip's. The campus, which previously had operated as an Alamo Community College District extension since 1975, continues to serve students as well as businesses and industry as a hub for technical training programs. Southwest Campus is the only community college in the state with a certified One Stop Center that provides Workforce Development services to the local community.

New additions to St. Philip's College include: a multi-million-dollar capital expansion in the early 90's that added four major new buildings to the main campus, including a state-of-the-art theater complex and building to house natural sciences, applied sciences, and technology and continuing education and extended services. Other expansions include the opening of the Northeast Learning Center in 1996 and completion of the Learning and Leadership Development Center in 1997 in collaboration with the City of San Antonio. The most recent additions is the Northeast Campus located on Pat Booker Road. The Northeast Campus is collaboration between St. Philip's College and San Antonio College.

Today, St. Philip's College remains a multi-campus institution of the Alamo Community College District, joining three other colleges - San Antonio College, Palo Alto College, and Northwest Vista College - in meeting the educational needs of San Antonio's growth and diverse community. A Historically Black College and Hispanic Serving Institution with a semester enrollment approaching 9,000, St. Philip's College is among the oldest and most diverse community colleges in the nation and one of the fastest growing in Texas.



MISSION STATEMENT

St. Philip's College, founded in 1898, is a comprehensive, public community college whose mission is to provide a quality educational environment, which stimulates leadership, personal growth and a lifelong appreciation for learning.

As a Historically Black College and a Hispanic Serving Institution, St. Philip's College strives to be an important force in the community, responsive to the needs of a population rich in its ethnic, cultural, and socio-economic diversity. St. Philip's College seeks to create an environment fostering excellence in academic and technical achievement while expanding its commitment to opportunity and access.

The College takes pride in its individual attention to students in a flexible and sensitive environment. As a dynamic and innovative institution, St. Philip's College values the role of creative and critical thought in preparing its students, campus and community to meet the challenges of a rapidly changing world.

The College fulfills its mission by providing:

- ✓ General education courses in arts and sciences.
- ✓ Transfer education for students desiring to attend a senior institution.
- Developmental courses that improve the basic skills of students whose academic foundations need strengthening.
- ✓ Applied science and technical programs designed to prepare students for employment or for the updating of skills.
- Special occupational training and upgrading programs for business, industry and government.
- Continuing education programs for occupational or cultural enrichment.
- Counseling and guidance designed to assist students in achieving their educational and professional goals.
- Educational support services that include library services, tutoring, open-use computer labs, and a writing center.
- ✓ Services and appropriate accommodations for special needs individuals.
- Quality social, cultural and intellectual enrichment experiences for the community.
- ✓ Opportunities for participation in community research and economic development.

Approved and Adopted November 1994

CERTIFICATE AND DEGREE PROGRAMS

ASSOCIATE OF ARTS DEGREES

14. Liberal Arts

23. Speech

The College offers the following concentrations in Associate of Arts Degree:

1. Art

10. Foreign Languages

1. Allied Health Transfer Degrees

15. Mathematics 2. Business Administration

3. Computer Science 16. Music

4. Criminal Justice 17. Philosophy

5. Theatre (Drama) 18. Pre-Engineering

6. Economics 19. Pre-Law

7. Education: Occupational/Technology 20. Pre-Social Work

8. Electronic Music 21. Psychology

9. English 22. Sociology

11. Government 24. Stage Production and Technology

12. History 25. Teacher Education

13. Kinesiology 26. Urban Studies

ASSOCIATE OF SCIENCE DEGREES

5. Pre-Dentistry

The College offers the following concentrations in the Associate of Science Degree:

6. Pre-Medicine

2. Biology

3. Chemistry 7. Pre-Nursing

4. Environmental Science 8. Pre-Pharmacy

ASSOCIATE OF APPLIED SCIENCE DEGREES

The College offers the following concentrations in Associate of Applied Science Degrees:

DEPARTMENT	PROGRAM
Allied Construction Technology	Air Conditioning & Heating Electrical Trades Home Building Technology Refrigeration Technology
Allied Health	Health Information Technology Medical Laboratory Technician Occupational Therapy Assistant Physical Therapist Assistant Radiography Technologist Respiratory Care
Automotive Technology	Automotive Technology – Option I Automotive Technology – Ford ASSET Option Automotive Technology – GM ASEP Option
Business Information Solutions	Accounting Technician Administrative Assistant Legal Administrative Assistant Management Assistant Management Assistant: Construction Project Management Option Medical Administrative Assistant Microcomputer Applications Specialist Network Administrator Network Administrator – E-Business Network Maintenance Specialization
Drafting (Architectural) & Interior Design	Computer Aided Drafting (Architectural) Interior Design
Electronic Systems Technology	Bio-Medical Equipment Technology Communications Equipment Technology Computer Maintenance Technology
Nursing Education	Associate Degree Nurse (LVN to ADN Upward Mobility)
Multi-Modal Transportation	Aircraft Technician Airframe Aircraft Technician Powerplant Diesel/Heavy Equipment Technology

Continues Next Page

ASSOCIATE OF APPLIED SCIENCE DEGREES (Cont.)

Repair and Manufacturing Automotive Body Repairer (Collision Technology)

Machinist/Machine Technologist Welder/Welding Technologist

Theatre & Fine Arts Theatre (Drama)

Tourism, Hospitality and Culinary

Arts

Culinary Arts

Dietetic Technology Hotel Management

Restaurant Management
Tourism Management

CERTIFICATE OF COMPLETION

The College offers the following concentrations in Certificate of Completion programs:

DEPARTMENT	PROGRAM
Allied Construction Trades	Air Conditioning & Heating Electrical Trades Home Building Technology Plumber's Helper Plumbing Trades Refrigeration
Allied Health	Coding Specialist Computerized Radiographic Imaging Diagnostic Medical Sonography Certificate Documentation Coding Specialist General Medical Transcription Health Information Specialist Histologic Technician Specialty Medical Transcriptionist Sonography Surgical Technologist
Automotive Technology	Automotive Technology Brake & Front End Specialist Heating & Air Conditioning Specialist Performance Specialist Transmission Specialist
Business Information Solutions	Entrepreneurial Certificate Legal Word Processing Specialist Medical Administrative Assistant Microcomputer Specialist: Help Desk Network Professional Office Assistant Payroll Clerk
Computer Aided Drafting (Architectural) & Interior Design	Computer Aided Drafting Technician (Architectural) Interior Design
Department of Early Childhood Studies	Early Childhood Studies Child Development Associate National Credential (CDA)
Electronic Systems Technology	PC Up-Grade and Repair Cisco Systems Networking
Nursing Education	Vocational Nurse

Continues Next Page

CERTIFICATE OF COMPLETION (Cont.)

DEPARTMENT PROGRAM

Multi-Modal Transportation Aircraft Mechanic Airframe

Aircraft Mechanic Powerplant Aircraft Structures Mechanic Aircraft Turbine Mechanic

Diesel/Heavy Equipment Technology

Railroad Operations

Railroad Operations - Mechanical

Repair and Manufacturing Collision Repair

Machinist/Machine Technologist

Manual/Semi-Manual Inert Gas Welding-GTAW/GMAW

Welder

Manual/Semi-Manual Inert Gas Welding-Aircraft Welder

Structural/Pipe Layout

Vehicle Interiors

Theatre & Fine Arts Drama

Tourism, Hospitality and

Culinary Arts

Baking Principles Culinary Studies

Hotel Limited Service Property Management

HIGH SCHOOL TRANSITION PROGRAMS

The transition from high school to college is often a difficult process, and the type of preparation needed for this change varies among students. To meet these challenges, the College utilizes several approaches:

- The Dual Credit Program
- Tech-Prep

• Dual Credit Program

The Dual Credit Program enables eligible high school students to earn college credit while they are completing their high school requirements. St. Philip's College waives tuition for dual credit eligible high school students in articulated courses for which they receive joint high school and community college credit.

A successfully completed dual credit course earns the student college credit which may be applied toward an associate's degree, certificate of completion, and/or may transfer to other colleges or universities. Students should verify with the colleges they plan to attend after graduation that courses will apply toward the degrees sought and, if applicable, that courses will transfer.

Tech-Prep

St. Philip's College has entered into approved Tech-Prep articulation agreements with several area high schools in the areas of Automotive Technology, Hotel Management, Restaurant Management, Tourism, and Culinary Arts. Agreements in additional Tech-Prep areas of study are forthcoming pending approval by the Texas Education Agency (TEA), and the Texas Higher Education Coordinating Board (THECB).

TRANSFER PROGRAMS

TRANSFER CENTER

The Transfer Center provides a variety of services and information for students who are interested in transferring to a four-year college or university.

The objectives of the Center are as follows:

- 1. To assist students who are planning to transfer to another college or university with information regarding criteria for admissions, college enrollment standards, financial aid and scholarship, on- and off- campus housing, college cost, when and where one can apply.
- 2. To provide a resource library of college catalogs.
- 3. To provide course equivalency information.
- 4. To assist students in reaching long-range educational and vocational goals.
- To aid students in making the college transfer experience efficient and rewarding.

2+2 DEGREE PLAN

The 2+2 Degree Plan is a structured outline or degree plan for a specific major and catalog year from a 4-year college or university that specifies courses than can be completed while at a community college. The first two years of this plan outlines courses which can be taken at the community college (listed with community college course numbers). A student can complete any or all of the first two years of the plan prior to transferring to the senior institution.

If a student completes the entire first two years of any such 2+2 program with a minimum of 60 applicable degree hours, he or she will have satisfied requirements for an applicable Associate of Arts degree in Liberal Arts. These hours of credit must include 15 hours in core curriculum areas as required by the Southern Association of Colleges and Schools, which must include at least one course each in the following areas:

- Humanities/Fine Arts
- Social/Behavioral Sciences
- Natural Science
- Mathematics

2+2 Programs:

- Prairie View A&M University
- St. Mary's University
- University of Texas at Dallas

JOINT ADMISSIONS AGREEMENT (JAA)

This is an agreement between a two-year and four-year institution that allows the two-year student to declare his/her intent to transfer to that specific 4-year college or university. The student is considered "provisionally" admitted to the four-year college while attending the community college. This qualifies the student for a variety of services at the senior institution, depending on the college, and assures a smooth transition once the decision to transfer is made. The student will later be officially admitted at the time of transfer, provided that the student meets the transfer G.P.A. and provides an updated transcript at the time the student plans to transfer. The transfer institution usually provides a transfer guide or 2+2 degree plan that the student should follow while at the community college.

- Our Lady of the Lake University
- University of the Incarnate Word
- University of Texas at Corpus Christi
- University of Texas Health Science Center SA Medical Laboratory
- University of Texas Kingsville System Center Palo Alto
- University of Texas at San Antonio (formerly UTSA 2+2 plan)
- Wayland Baptist University

ACCREDITATION & AFFILIATIONS

St. Philip's College is accredited by the Commission on Colleges of the Southern Association of Colleges and Schools to award degrees in: Associate of Arts, Associate of Science, Associate of Applied Science, and Certificate of Completion.

St. Philip's College is also approved and accredited by the Texas Higher Education Coordinating Board, National Accrediting Groups for Allied Health and Nursing Programs, and the Federal Aviation Administration.

MEMEBER:

American Association of Community and Junior Colleges Texas Junior College Association Texas Public Community and Junior College Association Texas Community College Teachers Association The Association of Texas Colleges and universities

ORGANIZATIONAL CHARTS

ST. PHILIP'S COLLEGE **Board of Trustees** Chancellor President College Budget Officer Institutional Planning, Research & Effectiveness Community & Public Institutional Advancement Relations College Partnerships **International Programs**

Vice President for

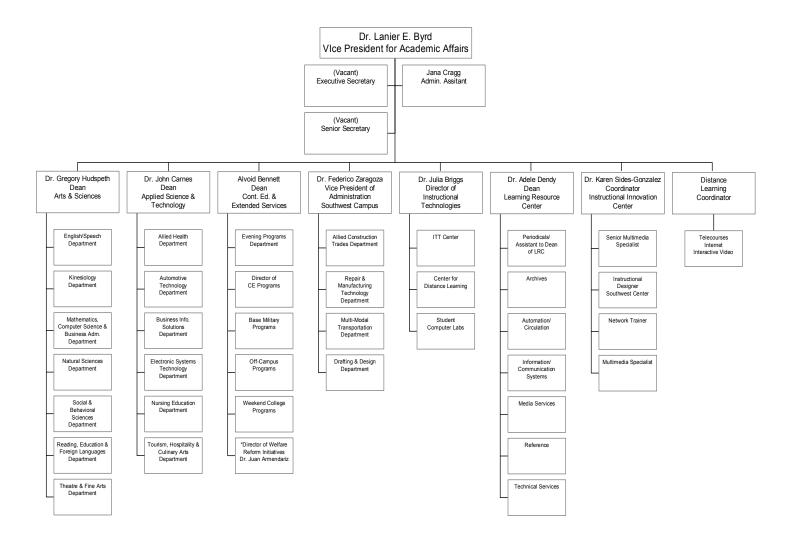
Student Affairs

Vice President for


Academic Affairs

Vice President, Administration Southwest Campus

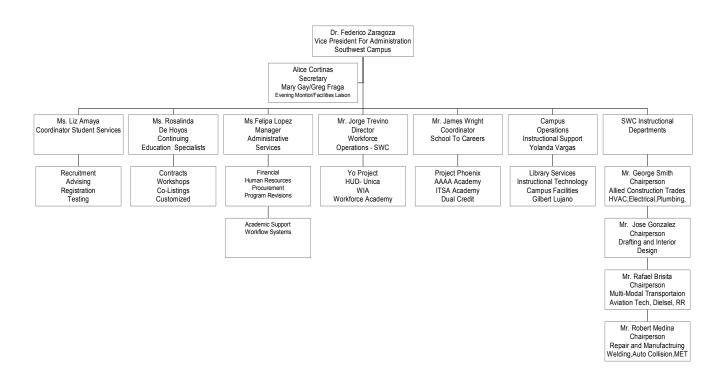
ACADEMIC AFFAIRS



STUDENT AFFAIRS



ADMINISTRATION, SOUTHWEST CAMPUS



DIVISIONS

ARTS & SCIENCES

Programs in the Division of Arts and Sciences are designed to assist students in developing their analytical reasoning ability, their communication and human relations skills, and their perception of the world with all its intricate beauty and its complex problems. Faculty and administrators strive to provide an academically stimulating educational setting that offers students opportunities to grow as responsible human beings and to realize their personal goals.



In each academic department, courses are designed as part of a

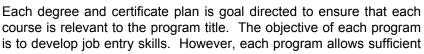


logical, competency-based curriculum. Therefore, in each course, students are expected to develop specific competencies, which prepare them to take higher-level courses. Standards for grading reflect two of the division's basic goals: preparing its students for transfer to senior colleges and for satisfactory job performance.

The Division of Arts and Sciences is committed to excellence in teaching and to flexibility in instructional approaches. The faculty makes every effort to clearly explain course objectives and grading standards, to keep abreast of current research, and to assist students in achieving their maximum potential.

APPLIED SCIENCE & TECHNOLOGY

The Division of Applied Science and Technology believes that every student is of inestimable worth deserving the most professional staff attitude and the finest and most intense personal interest that every person can possibly give.







latitude so students can select their own choice of electives based on their own interest area.

St. Philip's College is a community college operating under an open door policy.

The desire is to serve each student's educational needs while maintaining a high standard of excellence in all programs.

CONTINUING EDUCATION AND EXTENDED SERVICES

Within the framework of the College's philosophy, mission, and goals, and in cooperation with government and military agencies, Continuing Education provides education, training, and employment programs. In addition, seminars, workshops, conferences, and certification updates are provided for community organizations, business, industry, military, and professional groups. A Continuing Education Unit (CEU) is the basic unit of measurement for an individual's participation in the College's offerings of non-credit classes, courses, and programs. A CEU is defined as ten (10) contact hours of participation in an organized continuing education experience under responsible sponsorship, capable direction, and qualified instruction.

Continuing Education has the flexibility to respond rapidly to the needs of the community and to implement courses in programmatic areas, such as adult basic education, allied health, business, industry, and social services. Continuing Education also serves as an outreach mechanism for directing prospective students into appropriate credit programs within the College.



Bringing the College into the community by using satellite locations, St. Philip's College Continuing Education offers a wide variety of short, non-traditional courses independent of the credit certificate or degree programs.

- Vocational/Technical
- Classes in Self-Improvement and Personal Development
- Leisure time, special-interest courses for hobbies, recreation, and diversion
- · Learning opportunities designed for groups with special needs

Extended Services – As the outreach arm of the college, Extended Services is dedicated to serving learners, wherever demonstrated need prevails, with quality educational programs. Off-campus satellites provide systematic support service systems that can assist adult, part-time students in adjusting to the college learning experience.

Evening Programs – The Evening Program provides an opportunity for a student to pursue his or her educational goals in the evening. Educational Support Services that include library services, tutoring, open-use computer labs, and a writing center are available to evening students. Student services, such as counseling and student development, student financial services, career services, and transfer center are designed to assist students in achieving their educational and professional goals.

Weekend College – Students can earn an associate's degree and/or certificate by attending classes only on Friday nights, Saturdays, and/or Sundays through the Weekend College offered by St. Philip's College. At the Weekend College, student have several options: (1) earn an Associate of Arts Degree in Liberal Arts and Business Administration that includes general studies courses which fulfill many of the liberal arts requirements at a number of universities; (2) earn an Associate of Applied Science Degree, which articulates with a bachelor's degree.

SOUTHWEST CAMPUS



The St. Philip's College – Southwest Campus serves a vital role as the South Texas region's primary center for technical and industrial training and education. A major satellite operation of St. Philip's College – Southwest Campus serves approximately 3,000 students each semester, providing classroom instruction and hands-on training for careers in high-skill, high-wage fields such as allied construction, industrial manufacturing, aviation technology, railroad operations, and architectural drafting, CNC, welding, heavy equipment maintenance and repair, as well as a variety of other manufacturing fields.

The state's first community college officially designated a "One-Stop Texas Workforce Center", the St. Philip's College Southwest Campus serves as one of four centers linking welfare recipients and displaced Kelly employees to area education opportunities. The campus also remains a major training and development resource for business and industry, offering specialized training to help employees upgrade their technical on-the-job skills.

Located at East Kelly Air Force Base, Southwest Campus is strategically positioned as a world-class technical education center capable of meeting the needs of base employees facing career transitions as well as incoming employers in need of a highly skilled workforce. A series of multi-million dollar renovation projects are underway that will soon create a state-of-the-art aviation technology center and further enhance campus-learning resources to serve the needs of a growing student population.

INSTITUTIONAL RESOURCES

LEARNING RESOURCE CENTER

The Learning Resource Center (LRC) is located on the third floor of the Sutton Learning Center (SLC). It is comprised of three major areas: the Library, Media Services, and Computer Services. The LRC at St. Philip's College's Southwest Campus is also under the umbrella of the College's LRC.



The Library – The College library has over 125,000 cataloged items, including over 100,000 books in its collection. The main LRC has over

602,000 ERIC (Educational Resources) documents which may be accessed by index available through the LRC's Web Site: http://www.accd.edu/spc/lrc.

The LRC's Web Site provides patrons with quick access to an array of Web search engines plus numerous periodical indexes and full-text databases. Other information found on the web site includes bibliographies, general information, and links to other web sites.

The Library subscribes to over 1,500 current periodical titles in various formats: paper, microform, and on-line databases.



Music CDs, audio books, and videos may be checked out by patrons free of charge. Videos may be viewed on campus in the LRC's TV viewing room.

The LRC offers over 100 Pentium computers that are available for student use, from Internet to word processing. LRC faculty and staff instruct students on the use of the World Wide Web and software programs Microsoft Word, Microsoft PowerPoint, Microsoft Access, and Microsoft Excel.

Media Services – Media Services provides the campus with non-print-oriented instructional support. It supplies, maintains, and repairs most of the audio-visual equipment that is used throughout the College. Another function of this department is its production of instructional and promotional materials for College programs and events. Original materials are created using some of the latest technology in the areas of graphics arts, studio art, photography, educational television, and sound services.

Computer Operations – LRC Computer Operations supports the highly complex system that the Library utilized, as well as being on call for hardware or software problems throughout the College. This department provides a virus scanner for a patron's disk and will assist a student needing guidance in software use.

Southwest Campus Learning Resource Center – Southwest Campus LRC serves the College's facilities at 800 Quintana Road. A student has access to a collection of 14,000 items, including over 1,300 videos and over 70 current periodicals. Access to the items is provided through the district-wide web-based bulletin. The Library subscribes to online periodical databases (some full-text) via the LRC's web page. Computers are available in the Library for word-processing, instruction, Internet research, and entertainment. In addition, the LRC provides audio-visual equipment for library and classroom use.

SBC Technology Center – The SBC Technology Center is located in the SPC LRC main campus. Computers were given to the LRC through a grant from the SBC Foundation of Southwestern Bell Communications, Inc.

Notebook computers are available for honors student and currently enrolled SPC students for in-library use only.

INSTRUCTIONAL TECHNOLOGIES

The Department of Instructional Technologies (IT) is committed to serving the technological needs of St. Philip's College in the following areas:

Student Computer Labs – IT supports over 40 student computer labs located on the main campus, at Southwest Campus, the Northeast Learning Center, Randolph and Lackland Air Force Bases, and other sites in and around Bexar County. These labs contain networked personal computers, printers, and a large assortment of academic and productivity software. Most of the IT student computer labs are connected to the Internet. These labs are designed to provide academic support to all St. Philip's College.



designed to provide academic support to all St. Philip's College students.

• Center for Distance Learning – IT is also home to the St. Philip's College Center for Distance Learning. The staff of the center provides technical support and training for our distance learning



faculty. The center also provides general distance learning information and a distance learning orientation program for interested students. The Center for Distance Learning supports the distance education offerings of the academic departments and the Virtual College of Texas. Students will find a wide selection of Telecourses and Internet-based courses to help them meet their academic goals.

Technology Training Center – The Technology Transfer Center (TTC) represents the commitment
of St. Philip's College to work with the community in serving heir training needs. The community
consists of businesses, military, senior citizens, and other colleges/ universities. The TTC
demonstrates and offers instruction in the latest computer technology for educators and trainees
using a state-of-the-art networked computer library that offers a library of software and courseware.
The TTC staff is proud to be actively developing, supporting, and contributing to the implementation
of computer-assisted instruction in adult basic computer skills, and multimedia courseware.

COLLEGE PROFILE

The Technology Training Center provides a number of courses, including:

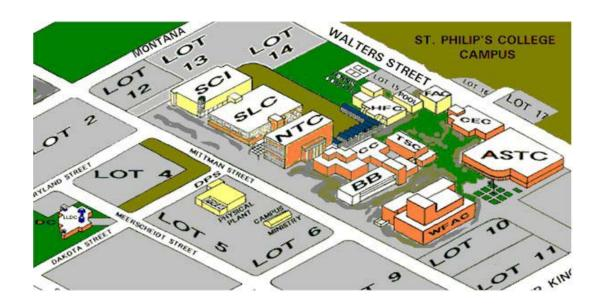
- ✓ Customized Training
- ✓ Databses
- √ Designers Edge
- ✓ Multimedia Certificate
- ✓ Multimedia Presentations
- ✓ Multimedia Toolbook II
- ✓ Online Tutorials
- ✓ Senior Hacker Degree
- ✓ Spreadsheets
- ✓ Web Page Development
- ✓ Word Processing

INSTRUCTIONAL INNOVATION CENTER



The IIC is dedicated to training and supporting college faculty in the development of quality instructional materials and delivery strategies that will enhance the learning process and ultimately benefit students. The IIC provided curricular and technological support and guidance for faculty to assist in the enhancement, development, and restructuring of course curriculum that is grounded in contemporary adult learning theory and immersed in appropriate technologies.

PHYSICAL FACILITIES



SITES	ACREAGE	# OF BLDGS.	SQ. FT
St. Philip's College	50.82	15	551,608
Southwest Campus	15.7	3	300,643
Northeast Campus	3.5	3	23,797
Advanced Technology Center	1.5	1	22,865
Total	71.52	22	898,913

St. Philip's College	Year	Building	St. Ft.	Original Age	Renovation Date		
1993 Applied Science Building 87,400 1993 1953 Bowden Building 20,830 1953 1996 1976 Campus Security Building 1,857 1977 1992 Continuing Education Building 10,000 1995 2001 Child Care Center 6,700 2001 1972 Maintenance Shop 8,608 1972 1972 Norris Technical Building 85,829 1972 1998 1990 P.E. Building 25,833 1942 1990 1975 Central Plant 8,070 1975 1995 1995 Science Building 83,829 1992 1957 Campus Center 20,064 1953 1986 1975 Sutton Learning Center 119,740 1975 1998 1993 Watson Theatre & Fine Arts 50,360 1993 1993 Turbon Student Center 9,657 1953 1996 Total 551,608 Southwest Campus Northeast Campus Northeast Campus Northeast Campus Northeast Campus 2001 Northeast Campus 201 Northeast Campus 202 203 204 205 207 207	St. Ph	ilip's College					
1993 Applied Science Building 87,400 1993 1953 Bowden Building 20,830 1953 1996 1976 Campus Security Building 1,857 1977 1992 Continuing Education Building 10,000 1995 2001 Child Care Center 6,700 2001 1972 Maintenance Shop 8,608 1972 1972 Norris Technical Building 85,829 1972 1998 1990 P.E. Building 25,833 1942 1990 1975 Central Plant 8,070 1975 1995 1995 Science Building 83,829 1992 1957 Campus Center 20,064 1953 1986 1975 Sutton Learning Center 119,740 1975 1998 1993 Watson Theatre & Fine Arts 50,360 1993 1993 Turbon Student Center 9,657 1953 1996 Total 551,608 Southwest Campus Northeast Campus Northeast Campus Northeast Campus Northeast Campus 2001 Northeast Campus 201 Northeast Campus 202 203 204 205 207 207							
1953 Bowden Building 20,830 1953 1996 1976 Campus Security Building 1,857 1977 1992 Continuing Education Building 10,000 1995 2001 Child Care Center 6,700 2001 1972 Maintenance Shop 8,608 1972 1972 Norris Technical Building 25,833 1942 1990 1975 Central Plant 8,070 1975 1995 1992 Science Building 83,829 1992 1957 Campus Center 20,064 1953 1986 1975 Sutton Learning Center 119,740 1975 1998 1993 Watson Theatre & Fine Arts 50,360 1993 1993 Turbon Student Center 9,657 1953 1996 Total 551,608 Southwest Campus							
1976 Campus Security Building 1,857 1977 1992 Continuing Education Building 10,000 1995 2001 Child Care Center 6,700 2001 1972 Maintenance Shop 8,608 1972 1972 Norris Technical Building 85,829 1972 1998 1990 P.E. Building 25,833 1942 1990 1975 Central Plant 8,070 1975 1995 1992 Science Building 83,829 1992 1957 Campus Center 20,064 1953 1986 1975 Sutton Learning Center 119,740 1975 1998 1993 Watson Theatre & Fine Arts 50,360 1993 1953 Turbon Student Center 9,657 1953 1996 Total 551,608 Southwest Campus Southwest Campus Northeast Campus 2001 Building 3004 13,736 1917 1991 1937 Building 3008 34,240 1937 1999 1990 Building 7990 17,250 2001 2001 Building 7980 4,297 2001 2001 Building 7980 4,297 2001 2001 Building 7980 2,250 2001 Total <td <="" colspan="2" td=""><td></td><td></td><td></td><td></td><td></td></td>	<td></td> <td></td> <td></td> <td></td> <td></td>						
1992 Continuing Education Building 10,000 1995 2001 Child Care Center 6,700 2001 1972 Maintenance Shop 8,608 1972 1972 1972 1972 1972 1972 1972 1972 1973 1975 19					1996		
2001 Child Care Center 6,700 2001 1972 Maintenance Shop 8,608 1972 1972 Norris Technical Building 85,829 1972 1998 1990 P.E. Building 25,833 1942 1990 1975 Central Plant 8,070 1975 1995 1992 Science Building 83,829 1992 1957 Campus Center 20,064 1953 1986 1975 Sutton Learning Center 119,740 1975 1998 1993 Watson Theatre & Fine Arts 50,360 1993 1993 1953 Turbon Student Center 9,657 1953 1996 Southwest Campus Southwest Campus 1948 Building 3004 13,736 1917 1991 1937 Building 3008 34,240 1937 1999 1990 Building 3020 252,667 1937 1990 Northeast Campus 2001 Building 7990 17,250 2001 2001 Building 7980 4,297 2001 2001 Building 7988 2,250 2001 70tal 23,797 2001 <		•		-			
1972 Maintenance Shop 8,608 1972 1972 1972 1998 1972 1998 1990 P.E. Building 25,833 1942 1990 1975 Central Plant 8,070 1975 1995 1992 1957 Central Plant 20,064 1953 1986 1975 Sutton Learning Center 20,064 1953 1986 1975 Sutton Learning Center 119,740 1975 1998 1993 Watson Theatre & Fine Arts 50,360 1993 1953 Turbon Student Center 9,667 1953 1996 1953 1996 1953 1996 1957 1958 1958 1958 1958 1959		-					
1972 Norris Technical Building 85,829 1972 1998 1990 P.E. Building 25,833 1942 1990 1975 Central Plant 8,070 1975 1995 1992 Science Building 83,829 1992 1957 Campus Center 20,064 1953 1986 1975 Sutton Learning Center 119,740 1975 1998 1993 Watson Theatre & Fine Arts 50,360 1993 1993 1953 Turbon Student Center 9,657 1953 1996 Southwest Campus Southwest Campus Southwest Campus Northeast Campus 2001 Building 3020 252,667 1937 1990 Northeast Campus 2001 Building 7990 17,250 2001 2001 Building 7988 2,250 2001 Total 23,797 Advanced Technology Center 2002 Advan							
1990 P.E. Building 25,833 1942 1990 1975 Central Plant 8,070 1975 1995 1992 Science Building 83,829 1992 1957 Campus Center 20,064 1953 1986 1975 Sutton Learning Center 119,740 1975 1998 1993 Watson Theatre & Fine Arts 50,360 1993 1953 Turbon Student Center 9,657 1953 1996 Total 551,608 Southwest Campus 1948 Building 3004 13,736 1917 1991 1937 Building 3008 34,240 1937 1999 1990 Building 3020 252,667 1937 1990 Northeast Campus 2001 Building 7990 17,250 2001 2001 Building 7988 2,250 2001 2001 Building 7988 2,250 2001 Advanced Technology Center 2002 Advanced Technology Building 22,865 2002		•			4000		
1975 Central Plant 8,070 1975 1995 1992 Science Building 83,829 1992 1957 Campus Center 20,064 1953 1986 1975 Sutton Learning Center 119,740 1975 1998 1993 Watson Theatre & Fine Arts 50,360 1993 1953 Turbon Student Center 9,657 1953 1996 Southwest Campus 1948 Building 3004 13,736 1917 1991 1937 Building 3008 34,240 1937 1999 1990 Building 3020 252,667 1937 1990 Northeast Campus 2001 Building 7990 17,250 2001 2001 Building 7980 4,297 2001 2001 Building 7988 2,250 2001 Advanced Technology Center 2002 Advanced Technology Building 22,865 2002		_					
1992 Science Building 83,829 1992 1957 Campus Center 20,064 1953 1986 1975 Sutton Learning Center 119,740 1975 1998 1993 Watson Theatre & Fine Arts 50,360 1993 1953 Turbon Student Center 9,657 1953 1996 Total 551,608 Southwest Campus 1948 Building 3004 13,736 1917 1991 1993 1993 1990 Building 3020 252,667 70tal 1937 1990 Total Northeast Campus Northeast Campus 2001 Building 7990 17,250 2001 2001 Building 7980 4,297 2001 2001 Building 7988 2,250 2001 Total 23,797 Advanced Technology Center 2002 Advanced Technology Center 2002 Advanced Technology Building 22,865 2002		-					
1957 Campus Center 20,064 1953 1986 1975 Sutton Learning Center 119,740 1975 1998 1993 Watson Theatre & Fine Arts 50,360 1993 1953 Turbon Student Center 9,657 1953 1996 Total Southwest Campus 1948 Building 3004 13,736 1917 1991 1937 Building 3008 34,240 1937 1999 1990 Building 3020 252,667 1937 1990 Total 300,643 Northeast Campus 2001 Building 7990 17,250 2001 2001 Building 7980 4,297 2001 2001 Building 7988 2,250 2001 Total 23,797 2001 Advanced Technology Center 2002 Advanced Technology Building 22,865 2002					1995		
1975 Sutton Learning Center 119,740 1975 1998 1993 Watson Theatre & Fine Arts 50,360 1993 1953 Turbon Student Center 9,657 1953 1996 Total Southwest Campus 1948 Building 3004 13,736 1917 1991 1937 Building 3008 34,240 1937 1999 1990 Building 3020 252,667 1937 1990 Total 300,643 1937 1990 Northeast Campus 2001 Building 7990 17,250 2001 2001 Building 7980 4,297 2001 2001 Building 7988 2,250 2001 Total 23,797 2001 Advanced Technology Center 2002 Advanced Technology Building 22,865 2002		<u> </u>			4000		
1993 Watson Theatre & Fine Arts 50,360 1993 1953 Turbon Student Center 9,657 1953 1996 Southwest Campus 1948 Building 3004 13,736 1917 1991 1937 Building 3008 34,240 1937 1999 1990 Building 3020 252,667 1937 1990 Total 300,643 Northeast Campus 2001 Building 7990 17,250 2001 2001 Building 7980 4,297 2001 2001 Building 7988 2,250 2001 Total 23,797 Advanced Technology Center 2002 Advanced Technology Building 22,865 2002		•					
1953 Turbon Student Center 9,657 551,608 1953 1996					1998		
Southwest Campus 13,736 1917 1991 1937 1990 1937 1990 1990 17,250 2001 2001 2001 Building 7980 4,297 2001 2001 Building 7988 2,250 2001 Total 2002 Advanced Technology Center 2002 Advanced Technology Building 22,865 2002					1006		
Southwest Campus 13,736 1917 1991 1937 Building 3008 34,240 1937 1999 1990 Building 3020 252,667 1937 1990 70tal 300,643 17,250 2001 2001 Building 7990 17,250 2001 2001 Building 7980 4,297 2001 2001 Building 7988 2,250 2001 70tal 23,797 2001 23,797 2001 23,797 2002 2002 2002 2002 2003 2004 2004 2005 20	1953			1953	1996		
1948 Building 3004 13,736 1917 1991 1937 Building 3008 34,240 1937 1999 1990 Building 3020 252,667 1937 1990 Northeast Campus 2001 Building 7990 17,250 2001 2001 Building 7980 4,297 2001 2001 Building 7988 2,250 2001 Total 23,797 Advanced Technology Center 2002 Advanced Technology Building 22,865 2002		lotal	557,608				
1948 Building 3004 13,736 1917 1991 1937 Building 3008 34,240 1937 1999 1990 Building 3020 252,667 1937 1990 Northeast Campus 2001 Building 7990 17,250 2001 2001 Building 7980 4,297 2001 2001 Building 7988 2,250 2001 Total 23,797 Advanced Technology Center 2002 Advanced Technology Building 22,865 2002							
1937 Building 3008 34,240 1937 1999 1990 Building 3020 252,667 1937 1990 Northeast Campus 2001 Building 7990 17,250 2001 2001 Building 7980 4,297 2001 2001 Building 7988 2,250 2001 Total 23,797 Advanced Technology Center 2002 Advanced Technology Building 22,865 2002	South	west Campus					
1937 Building 3008 34,240 1937 1999 1990 Building 3020 252,667 1937 1990 Northeast Campus 2001 Building 7990 17,250 2001 2001 Building 7980 4,297 2001 2001 Building 7988 2,250 2001 Total 23,797 Advanced Technology Center 2002 Advanced Technology Building 22,865 2002							
1990 Building 3020 252,667 300,643 1937 1990							
Northeast Campus 17,250 2001 2001 Building 7990 17,250 2001 2001 Building 7980 4,297 2001 2001 Building 7988 2,250 2001 Total 23,797 Advanced Technology Center 2002 Advanced Technology Building 22,865 2002		-					
Northeast Campus 2001 Building 7990 17,250 2001 2001 Building 7980 4,297 2001 2001 Building 7988 2,250 2001 Total 23,797 Advanced Technology Center 2002 Advanced Technology Building 22,865 2002	1990	_		1937	1990		
2001 Building 7990 17,250 2001 2001 Building 7980 4,297 2001 2001 Building 7988 2,250 2001 Total 23,797 Advanced Technology Center 2002 Advanced Technology Building 22,865 2002		Total	300,643				
2001 Building 7990 17,250 2001 2001 Building 7980 4,297 2001 2001 Building 7988 2,250 2001 Total 23,797 Advanced Technology Center 2002 Advanced Technology Building 22,865 2002							
2001 Building 7980 4,297 2001 2001 Building 7988 2,250 2001 Total 23,797 Advanced Technology Center 2002 Advanced Technology Building 22,865 2002	North	east Campus					
2001 Building 7980 4,297 2001 2001 Building 7988 2,250 2001 Total 23,797 Advanced Technology Center 2002 Advanced Technology Building 22,865 2002	0004	Duilding 7000	47.050		0004		
2001 Building 7988 2,250 2001 Total 23,797 Advanced Technology Center 2002 Advanced Technology Building 22,865 2002		-					
Total 23,797 Advanced Technology Center 2002 Advanced Technology Building 22,865 2002		<u> </u>					
Advanced Technology Center 2002 Advanced Technology Building 22,865 2002	2001	•		-	2001		
2002 Advanced Technology Building 22,865 2002		i otai	23,797				
2002 Advanced Technology Building 22,865 2002	Adva	acad Tachnology Contor					
	Auvai	iced reciliology Center					
	2002	Advanced Technology Building	22.865		2002		
1 Oldi	<u>_</u>	Total	22,865	-			

Welcome to St. Philip's College. Here at SPC we are very proud of our virtually all-new campus. Over the past 10 years more than 44 million dollars has been invested in new buildings, infrastructure and renovations replacing empty lots with all new buildings, asphalt with green malls, and aging buildings with state-of-the-art technology centers.

SCI - Science Building

Located on the northwest corner of the college is the Science Building, which houses Allied Health,

Nursing, Biology, Chemistry, and Physics as well as conference and classrooms. This building was completed in 1992 as part of a 44 million dollar capital improvements project.



SLC – Sutton Learning Center



The Sutton Learning Resources Center is due south of the Science Building. Sutton contains many crucial offices for students such as Financial Aid, the Bursar, the Registrar, Advising, Counseling and Student Recruitment.

It also houses administration, the Learning Resource Center, and various classrooms.

Just outside Sutton is the perfect place to study, take in a beautiful day, or chat with a professor.



NTC – Norris Technical Building

South of the Sutton Learning Center is the Norris Technical Building, built in 1970. This is another building that has gone High Tech, now housing Instructional Innovation, Instructional Technology, Distance Learning, Instructional Technology Transfer Center, as well as more traditional departments such as Mathematics, Reading, and English. In Norris you will find some of our most sophisticated computer labs with multi-media Pentium 200MMX machines.



CC – Campus Center



Continuing south, we come to the Campus Center. This building was renovated in 1987 and houses the bookstore, cafeteria, and the Heritage Room, an important programming area at St. Philip's College.



The Campus Center is also home to the Department of Tourism,

Hospitality and Culinary Arts. At SPC, we offer students a specialized experience of the highest caliber to meet the challenges of the fastest growing industries across the globe.

TSC - Turbon Student Center

Across from the Campus Center is the E. L. Turbon student center, located directly in the heart of campus. It houses study rooms, student government, student newspaper and various recreational facilities. You can enter the student center from the courtyard that connects the Bowden Building, the Campus Center and the Turbon Student Center. There's more to do than study at the Student Center. If you've had enough theoretical physics for one day, come put those theories to the test. Of course, we're talking about a nice game of pool or ping-pong.



BB - Bowden

Directly south of the Campus Center is the Bowden Building. Built in 1953, it recently underwent a complete renovation and now houses Business Information Systems, Accounting Information Systems, Business Management, Computer Information Systems, Office Systems Technology, as well as our Planning & Research department. As with all parts of campus, the Bowden building is surrounded by beautiful landscaping where students can take in a beautiful south Texas day. Bowden has gone from "ho-hum" to High Tech. It now contains several computer labs with Pentium computers, the latest software, Internet access, and high-speed data wiring.



WFAC - Watson Fine Arts Center

Located to the west of the southern campus entrance on Martin Luther King Drive, is The Watson Fine Arts Center, completed in 1992, is dedicated to the study of art, music, dance, and drama.



It contains conference rooms, academic offices, studios, and a 600-seat auditorium.

ASTC – Applied Science and Technology

Directly east of the southern campus entrance is the Applied Science and Technology building. This building was also completed in 1992 and is home to electronics, biomedical equipment technology, drafting,

interior design, and the automotive technology department.

Students and faculty alike enjoy the courtyard directly in front of the

building with its shady trees and comfy chairs.



HFC – Health and Fitness Center

St. Philip's has an excellent Health and Fitness Center. Here we see a co-ed group of students getting together for a game of B-Ball. St. Philip's aerobic studio includes treadmills

and exercise bikes. Burn off those unwanted pounds during our open-gym



hours, which are available to all students, faculty, and staff or sign up for a Kinesiology course. Trying to beat the Texas heat? Jump into our indoor swimming pool!

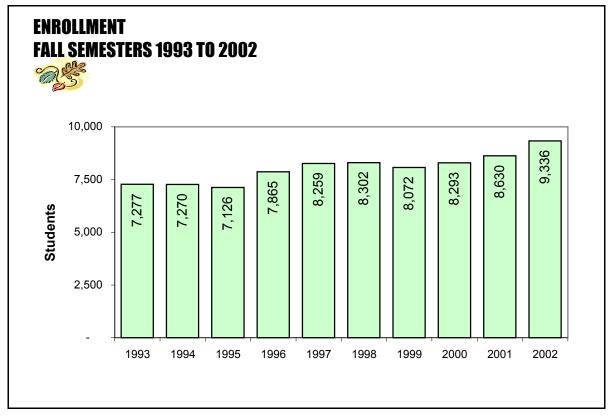


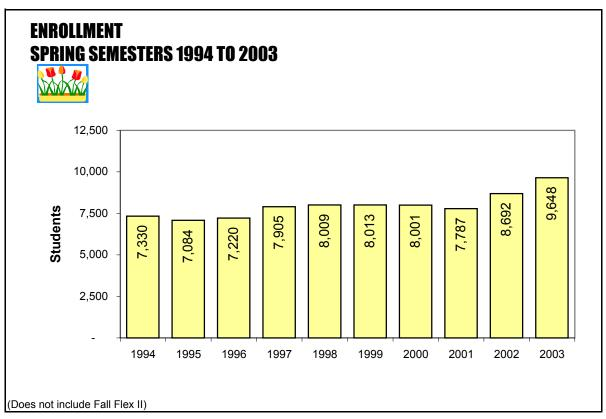
CEC – Continuing Education Building



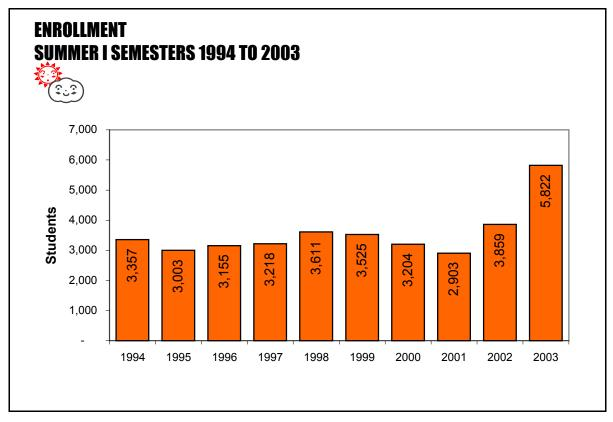
South of the Health and Fitness Center is the Continuing Education Building which was completed in 1992. It houses classrooms, laboratories, and offices. Our Continuing Education courses allow people from all walks of life to keep up with ever changing needs in the private sector through life-long continuous learning.

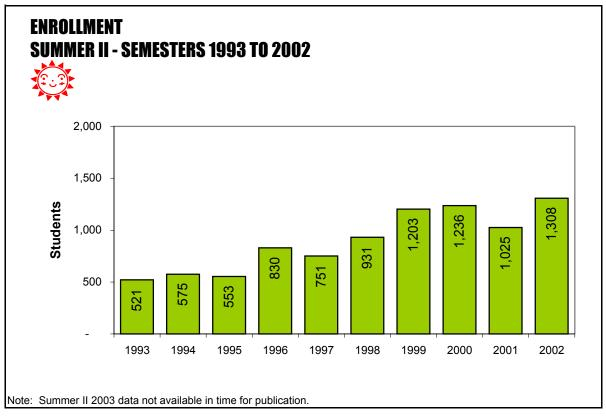






Source: RCA003; CMB001

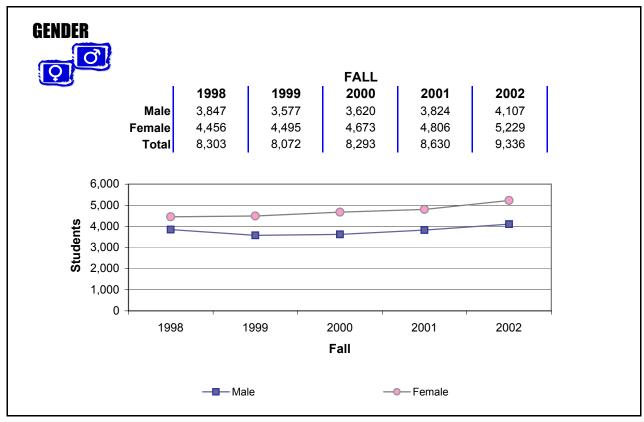


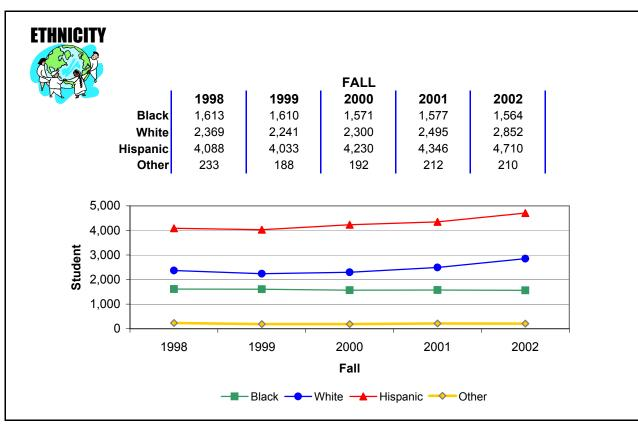


Source: RCA003; CMB001

ENROLLMENT TRENDS

	FALL	1998	1999	2000	2001	2002
	TOTAL STUDENTS	8,303	8,072	8,293	8,630	9,336
GENDER O	Male Female	3,847 4,456	3,577 4,495	3,620 4,673	3,824 4,806	4,107 5,229
ETHNIGHT	Y Black White Hispanic Other	1,613 2,369 4,088 233	1,610 2,241 4,033 188	1,571 2,300 4,230 192	1,577 2,495 4,346 212	1,564 2,852 4,710 210
AGE	18 or less 19-20 21-22 23-24 25-30 31-34 35-49 50 +	778 1,348 941 745 1,678 706 1,772 335	1,007 1,392 927 679 1,516 635 1,603 313	1,002 1,494 999 713 1,586 673 1,520 306	1,206 1,509 1,121 719 1,539 693 1,534 309	1,160 1,651 1,205 823 1,671 762 1,688 376
PART-TIM	IE vs. FULL-TIME Full-Time Part-Time	2,875 5,428	2,878 5,194	2,848 5,445	2,998 5,632	3,343 5,993
DAY vs. E	TENING Day Evening Concurrent	4,853 1,782 1,668	4,952 1,669 1,451	4,932 1,640 1,718	5,831 1,351 1,448	6,344 1,431 1,561
DIVISION Ap	Arts & Sciences ppl. Science & Tech. Non-Specific	2,851 3,756 1,696	2,681 3,539 1,852	3,644 3,892 757	2,719 3,770 2,141	2,498 4,539 2,299





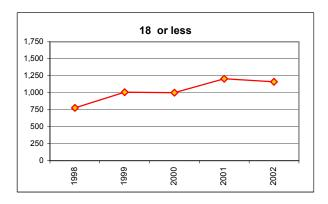
Source: CBM001; RCA003

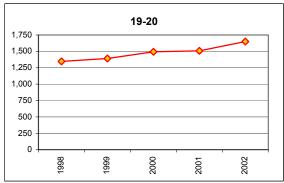
AGE

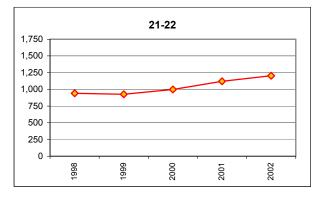


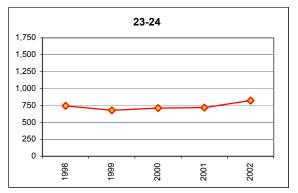
AGE	1998	1999
18 or less	778	1,007
19-20	1,348	1,392
21-22	941	927
23-24	745	679
25-26	637	546
27-50+	(see next page)	

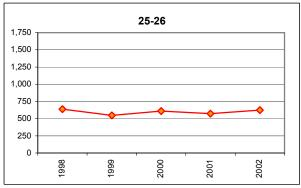
FALL		
2000	2001	2002
1,002	1,206	1,160
1,494	1,509	1,651
999	1,121	1,205
713	719	823
610	573	623











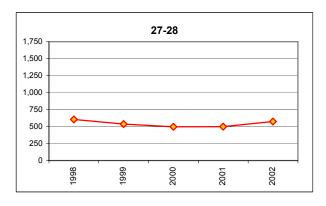
Source: CBM001; RCA003

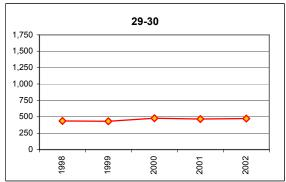
(Continued Next Page)

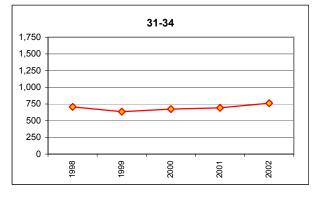
AGE

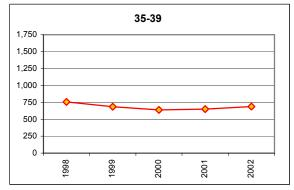
AGE	1998	1999
27-28	605	538
29-30	436	432
31-34	706	635
35-39	757	686
40-49	1,015	917
50 +	335	313

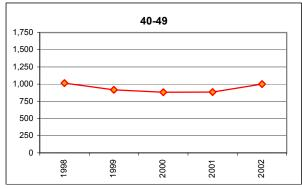
FALL		
2000	2001	2002
497	500	574
479	466	474
673	693	762
638	650	688
882	884	1,000
306	309	376

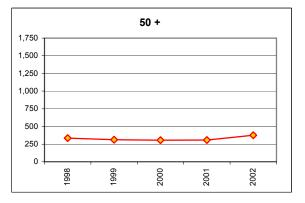




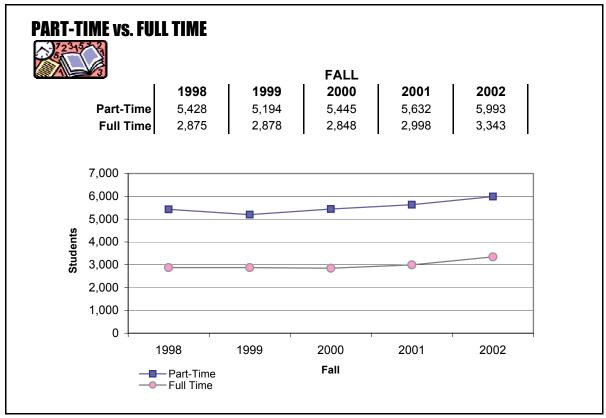


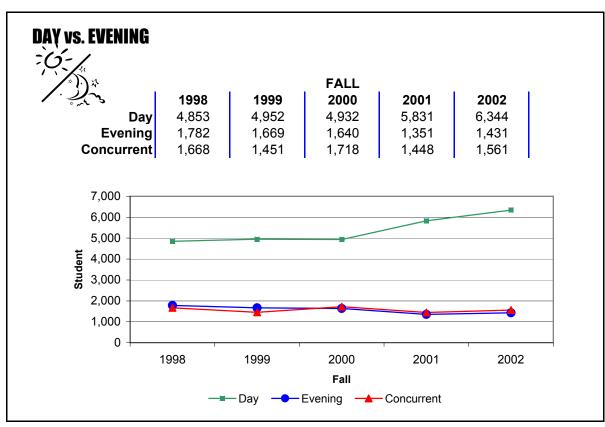




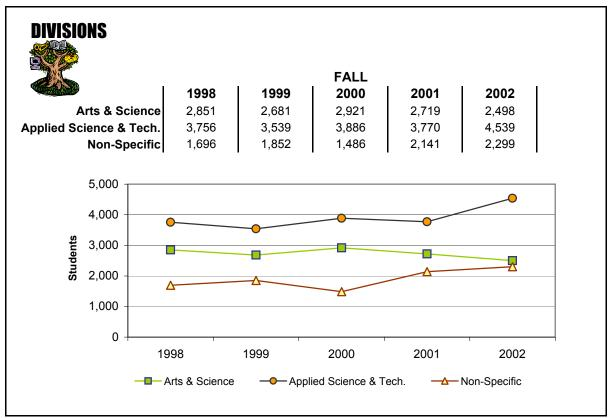


Source: CBM001; RCA003

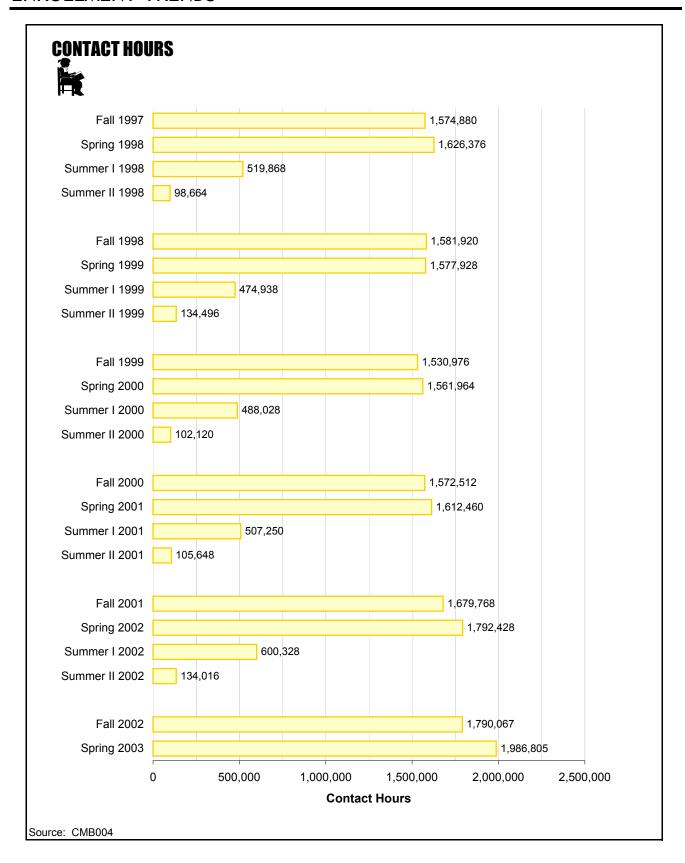


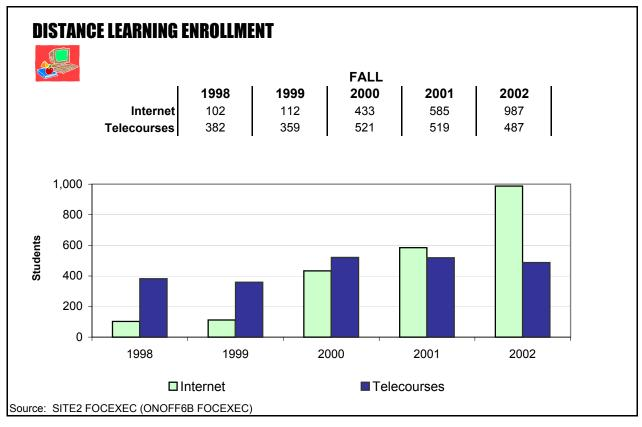


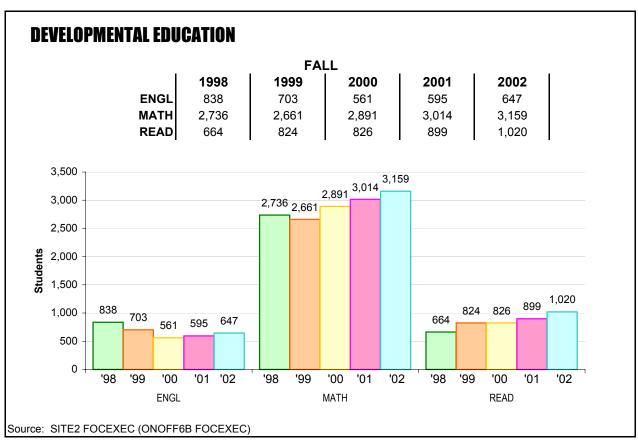
Source: RCA003



Source: CBM001; SDM FOCEXEC; SDM.SPS



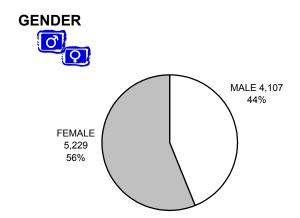


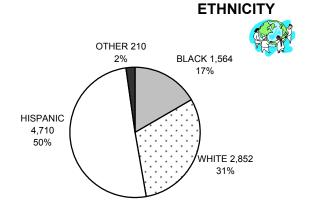


CONTINUING EDUCATION CONTACT HOURS Qtr 2 Qtr 1 Qtr 3 Qtr 4 Total 1998-99 78,460 157,418 27,233 21,350 30,375 1999-00 49,884 34,097 47,698 40,287 171,966 2000-01 57,503 90,380 72,728 273,928 53,317 2001-02 57,773 77,228 45,675 107,357 288,033 Reimbursable & Non-Reimbursable Courses 350,000 300,000 288,033 250,000 273,928 200,000 150,000 171,966 157,418 100,000 50,000 0 -1999-00 2000-01 2001-02 1998-99 **HEADCOUNT ENROLLMENT** Qtr 1 Qtr 2 Qtr 3 Qtr 4 **Total** 825 651 629 873 2,978 1998-99 818 992 1,079 3,700 1999-00 811 2000-01 1,382 1,799 1,574 961 5,716 2001-02 847 805 1,801 1,517 4,970 2,000 1,500 1,000 500 0 1998-99 1999-00 2000-01 2001-02 Qtr 1 □Qtr 2 Qtr 3 Qtr 4 Source: Registrar's Report of Continuing Education Contact Hours and Enrollment

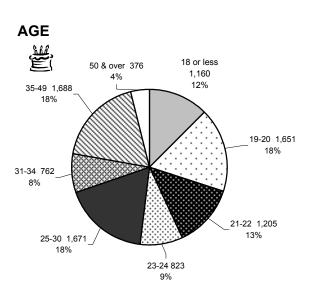


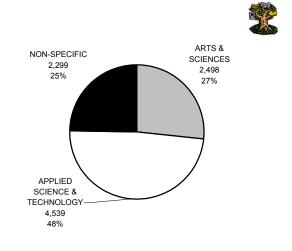
FALL 2002 9,336 STUDENTS



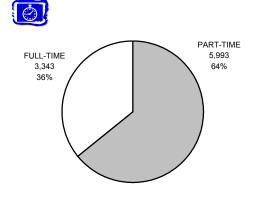


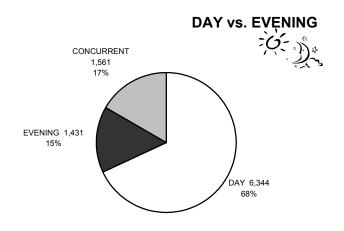
DIVISON



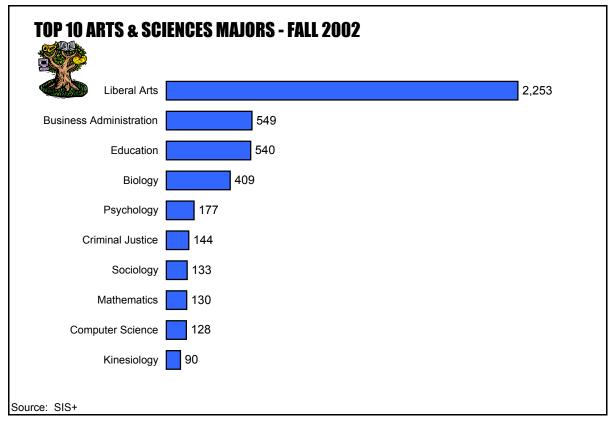


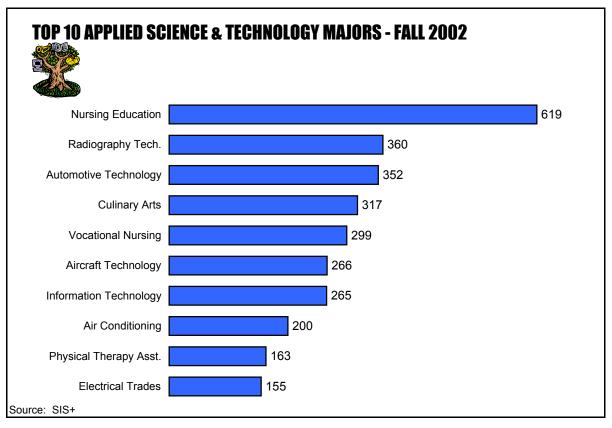
FULL TIME vs. PART-TIME

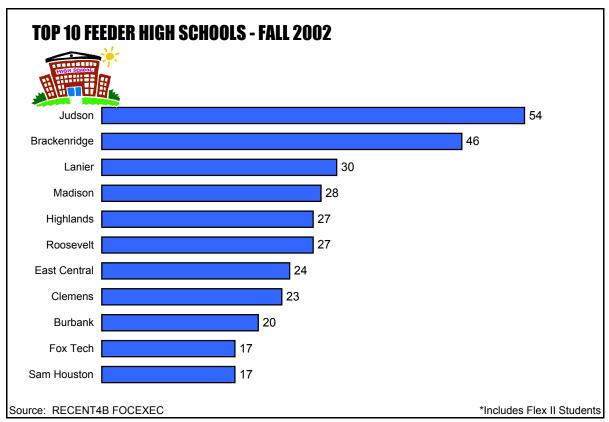


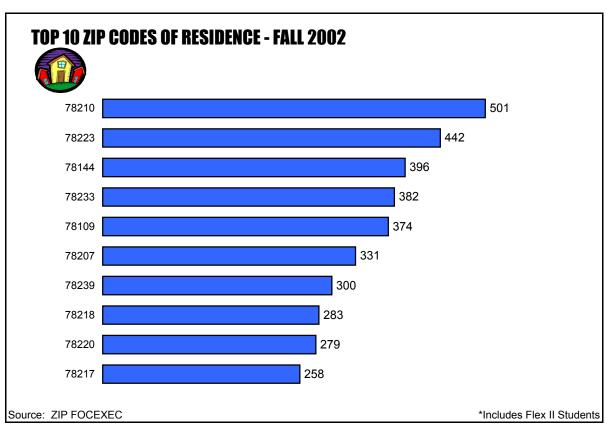


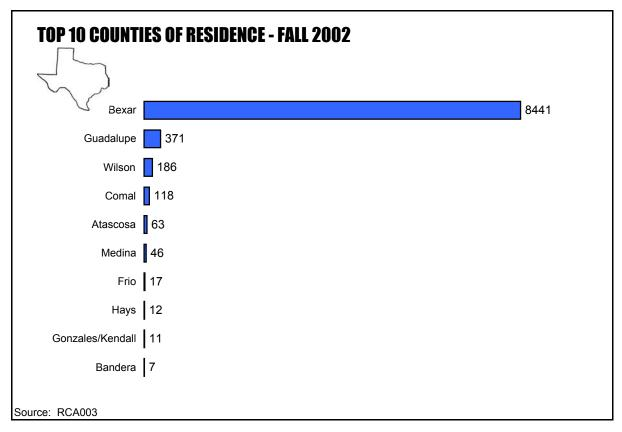
Source: CBM001; RCA003; FTSE.SPS

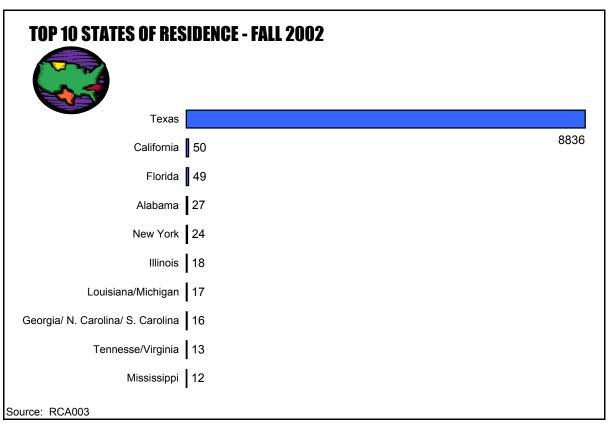










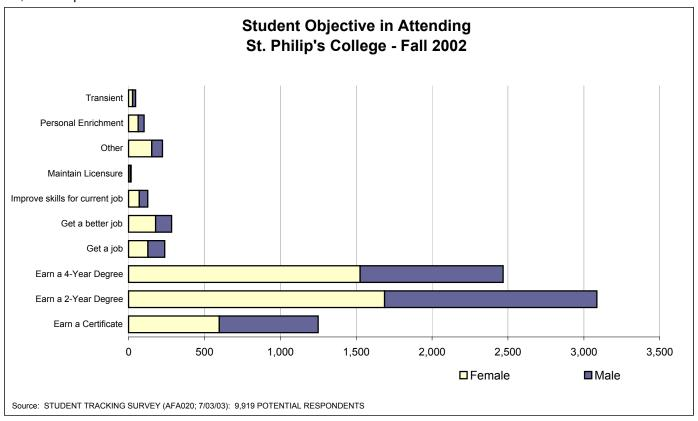


STUDENT OBJECTIVE IN ATTENDING ST. PHILIP'S COLLEGE - FALL 2002

O4-			4_
Stı	ıa	en	ITS

Objective	Female	Male	Total	%
Earn a Certificate	598	652	1,250	15.9%
Earn a 2-Year Degree	1,687	1,400	3,087	39.3%
Earn a 4-Year Degree	1525	944	2,469	31.4%
Get a job	128	111	239	3.0%
Get a better job	178	107	285	3.6%
Improve skills for current job	71	57	128	1.6%
Maintain Licensure	11	7	18	0.2%
Other	153	72	225	2.9%
Personal Enrichment	63	40	103	1.3%
Transient	26	21	47	0.6%

7,851 Respondents

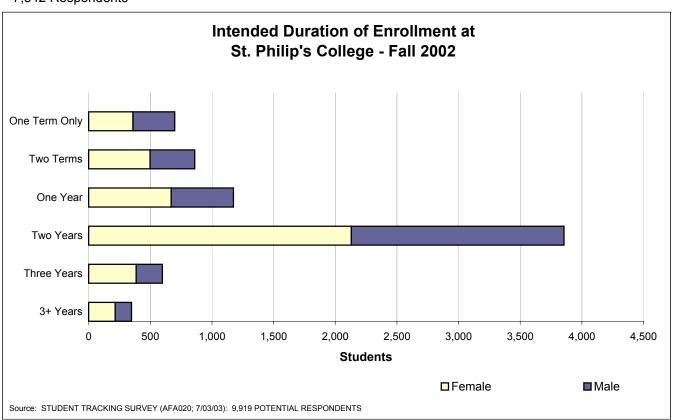


INTENDED DURATION OF ENROLLMENT AT ST. PHILIP'S COLLEGE - FALL 2002



Intended Duration	Students			
of Enrollment	Female	Male	Total	%
One Term Only	360	339	699	9.3%
Two Terms	498	364	862	11.4%
One Year	669	507	1,176	15.6%
Two Years	2,130	1726	3,856	51.1%
Three Years	385	215	600	8.0%
3+ Years	215	134	349	4.6%

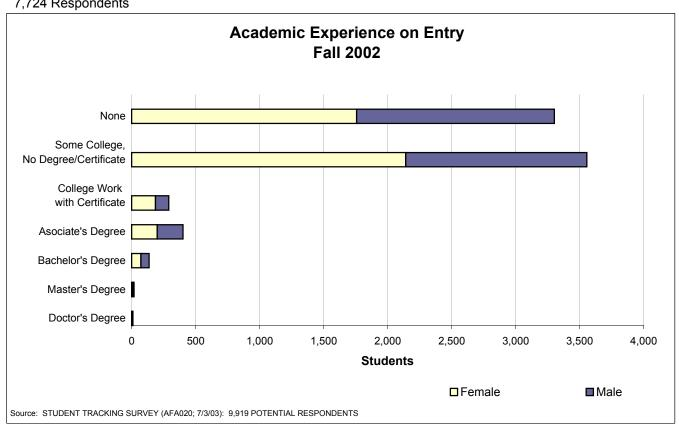
7,542 Respondents



ACADEMIC EXPERIENCE ON ENTRY - FALL 2002

Academic		Stude	ents	
Experience on Entry	Female	Male	Total	%
None	1,758	1,546	3,304	42.8%
Some College, No Degree/Certificate	2,141	1,416	3,557	46.1%
College Work with Certificate	186	105	291	3.8%
Asociate's Degree	200	203	403	5.2%
Bachelor's Degree	72	66	138	1.8%
Master's Degree	10	10	20	0.3%
Doctor's Degree	3	8	11	0.1%

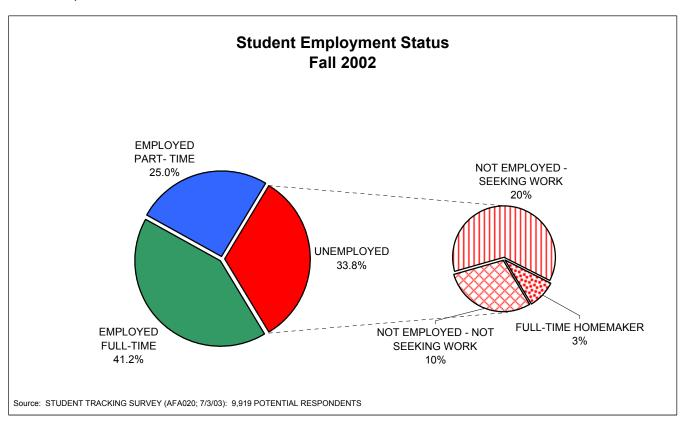
7,724 Respondents



STUDENT EMPLOYMENT STATUS - FALL 2002

Student	Students			
Employment Status	Female	Male	Total	%
Employed, Full-Time	1,841	1,536	3,377	43.5%
Employed, Part-Time	1128	760	1,888	24.3%
Not Employed, Not seeking work	421	242	663	8.5%
Not Employed, Seeking work	892	804	1,696	21.8%
Full-Time Homemaker	126	14	140	1.8%

7,764 Respondents



FINANCIAL AID AWARDS FY 2001 - 2002

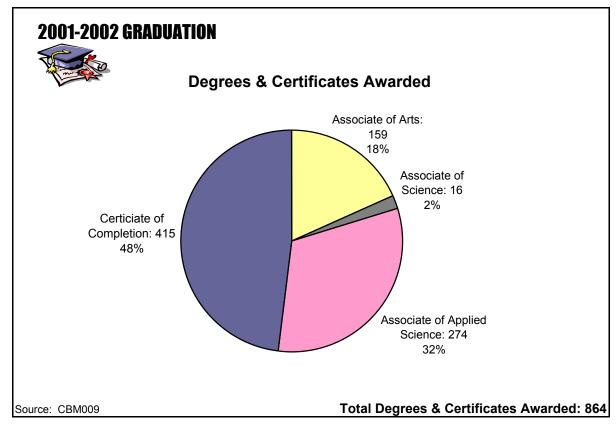


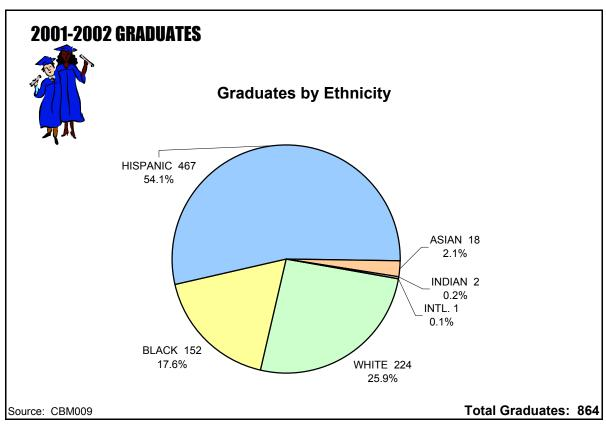
<u>Category</u>	<u>Amounts</u>	No. of Awards
Grants	\$11,140,529	6,279
Loans	\$4,198,054	1,647
Federal Work Study	\$492,475	368
Scholarships	\$688,203	961
Total	\$16,519,261	9740*

^{*}Total Duplicated Students

Source: SFA037 - 08/31/02

REGISTRATION - FALL 1998 TO FALL 2002 Student Fall Registered as: 1998 1999 2000 2001 2002 First Time in College 1,612 1,731 1,836 2,018 1,894 5,593 5,261 5,278 5,530 6,391 Continuing Former Student 234 295 320 178 147 859 904 864 785 904 Transfer Student 7,000 6,000 5,000 in College Students 4,000 Continuing 3,000 Former 2,000 Student Transfer 1,000 Student 0 2000 1998 1999 2001 2002 Fall Fall **Registration Type:** 1998 1999 2000 2001 2002 In-District 7,496 7,303 7,419 8,093 8,348 874 988 807 769 537 Out-of-District 10,000 8,000 6,000 Students -In-District 4,000 Out-of-2,000 District 0 1998 1999 2000 2001 2002 Fall

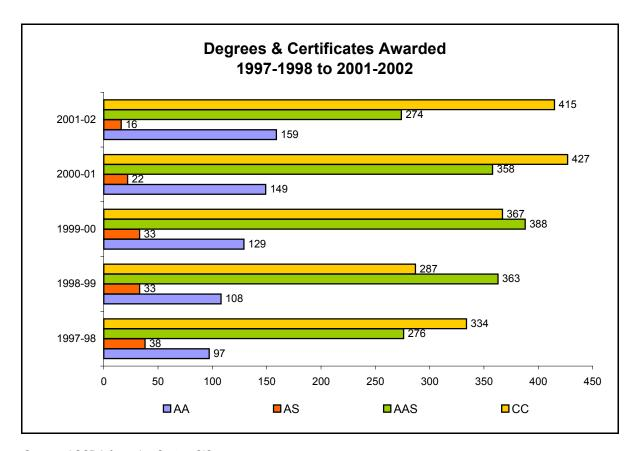




DEGREES & CERTIFICATES AWARDED 1997-1998 TO 2001-02



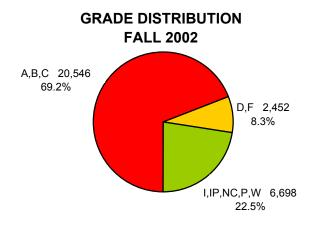
Degre or Certificate	97-98	98-99	99-00	00-01	01-02
AA	13.50%	13.60%	14.10%	15.60%	18.40%
AS	5.30%	4.20%	3.40%	2.30%	1.85%
AAS	36.20%	43.10%	40.30%	35.60%	31.72%
Cert. Comp.	45.10%	39.10%	42.20%	46.50%	48.03%
Total	745	791	917	956	864



Source: ACCD Information System SIS+

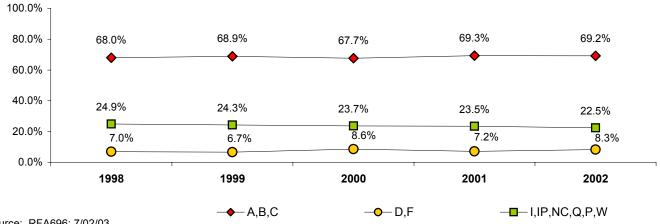
GRADE DISTRIBUTION





FALL	А	В	С	PRODUCTIVE GRADE	D	F	COMPLETION RATE	I	IP	NC	Q	Р	W	TOTAL
1998	6,607	6,217	3,666	16,490	728	969	18,187	35	1,296	47	0	0	4,686	24,251
	27.2%	25.6%	15.1%	68.0%	3.0%	4.0%	75.0%	0.1%	5.3%	0.2%	0.0%	0.0%	19.3%	100%
1999	6,632	6,198	3,678	16,508	704	911	18,123	29	1,303	36	0	0	4,458	23,949
	27.7%	25.9%	15.4%	68.9%	2.9%	3.8%	75.7%	0.1%	5.4%	0.2%	0.0%	0.0%	18.6%	100%
2000	7,163	6,336	3,699	17,198	785	1,395	19,378	33	1,396	40	0	0	4,551	25,398
	28.2%	24.9%	14.6%	67.7%	3.1%	5.5%	76.3%	0.1%	5.5%	0.2%	0.0%	0.0%	17.9%	100%
2001	8,147	6,710	3,869	18,726	701	1,252	20,679	530	1,280	29	0	0	4,510	27,028
	30.1%	24.8%	14.3%	69.3%	2.6%	4.6%	76.5%	2.0%	4.7%	0.1%	0.0%	0.0%	16.7%	100%
2002	8,904	7,360	4,282	20,546	791	1,661	22,998	509	1,444	14	0	0	4,731	29,696
	30.0%	24.8%	14.4%	69.2%	2.7%	5.6%	77.4%	1.7%	4.9%	0.0%	0.0%	0.0%	15.9%	100%

Grade Distribution Trends, Fall 1998 - Fall 2002



Source: RFA696; 7/02/03

FALL to FALL RETENTION

% of SPC students who reenrolled at St. Philip's College the next fall (Non-Graduates)	From Fall '96 to Fall '97	From Fall '97 to Fall '98	From Fall '98 to Fall '99	From Fall '99 to Fall '00	From Fall '00 to Fall '01
Anglo	34.7	38.3	40.2	40.6	36.9
Black	40.5	38.1	42.3	39.5	42.5
Hispanic	41.2	44.5	42.9	44.0	41.6
Asian	38.3	45.2	42.8	37.3	38.5
Native American/Alaskan	42.2	44.7	42.9	30.0	40.0
Non-Resident	25.0	33.3	28.6	75.0	54.5
Total St. Philip's College	39.1	41.4	42.0	42.0	40.4
Total Texas	38.8	40.4	41.7	41.2	41.9

% of SPC students not found in any state college the next Fall (Non-graduates)	From Fall '96 to Fall '97	From Fall '97 to Fall '98	From Fall '98 to Fall '99	From Fall '99 to Fall '00	From Fall '00 to Fall '01
Anglo	54.0	48.8	47.4	45.4	49.6
Black	52.1	53.5	49.9	51.2	48.6
Hispanic	49.7	46.2	48.6	46.7	48.9
Asian	51.9	41.8	45.1	47.0	49.6
Native American/Alaskan	44.4	44.7	35.7	60.0	56.0
Non-Resident	75.0	33.3	57.1	12.5	36.4
Total St. Philip's College	51.5	48.4	48.4	47.3	49.1
Total Texas	47.3	45.5	43.9	44.2	42.8

SOURCE: Texas Higher Education Coordinating Board Student Migration Report; transfer to private or out-of-sate institutions not considered.

RETENTION OF FIRST-TIME FULL-TIME* FRESHMEN BY ETHNICITY FALL 2001

ST. PHILIP'S COLLEGE	WHITE	BLACK	HISPANIC	ASIAN	NATIVE AM./ ALASKAN	INTERNATIONAL	UNKNOWN	TOTAL
Enrolled Fall 2000	184	138	494	10	1	0	0	827
Retained after 1 year	103	77	231	5	0	0	0	416
Percent Retained	56.0%	55.8%	46.8%	50.0%	0.0%	0.0%	0.0%	50.3%

TEXAS	WHITE	BLACK	HISPANIC	ASIAN	NATIVE AM./ ALASKAN	INTER-NATIONAL	UNKNOWN	TOTAL
Enrolled Fall 2000	26,458	5,466	13,460	1,353	180	1,351	398	48,666
Retained after 1 year	13,593	2,539	7,718	856	83	703	216	25,708
Percent Retained	51.4%	46.5%	57.3%	63.3%	46.1%	52.0%	54.3%	52.8%

SOURCE: Texas Higher Education Coordinating Board 2002 Statistical Report.

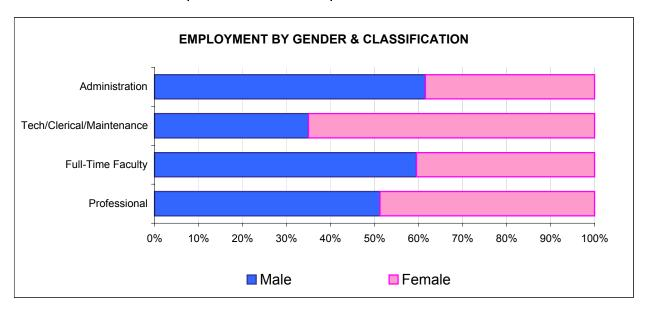
^{*}A student who is enrolled in 12 or more semester credit hours at a community college or 8 or more semester credit hours at a technical college.

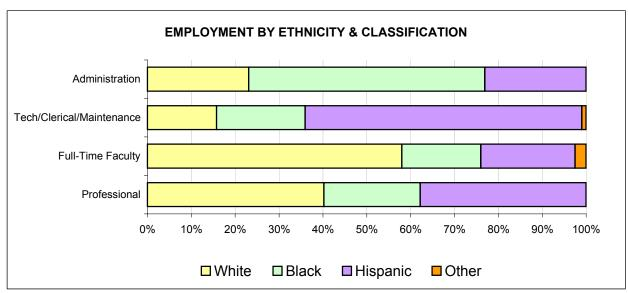


EMPLOYEE PROFILE - FALL 2002



	GENDER		ETHNICITY				
Full-Time Employees	Male	Female	White	Black	Hispanic	Other	
Administration	8	5	3	7	3	0	
Tech/Clerical/Maintenance	71	132	32	41	128	2	
Full-Time Faculty	119	81	116	36	43	5	
Professional	42	40	33	18	31	0	
Total	240	258	184	102	205	7	



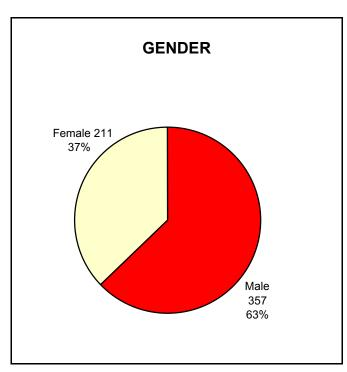


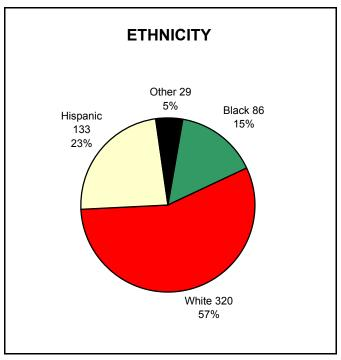
Source: SIS+

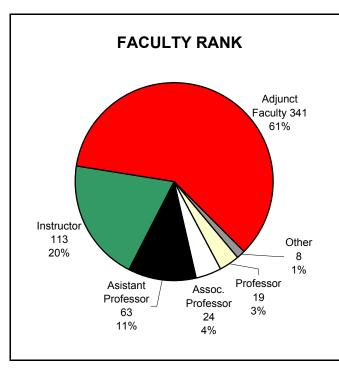
FACULTY PROFILE - FALL 2002

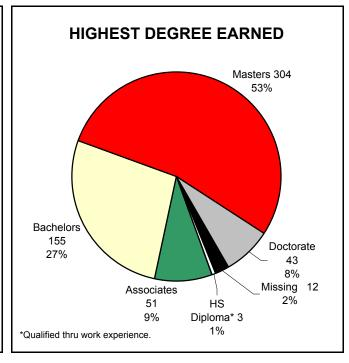


Total Faculty: 568









Includes Full Time, Full Time Temporary and Adjunct Faculty.

Source: SIS+

FACULTY PROFILE - FALL 2002



Total Faculty: 568

DIVISION	Full Time	Full Time Temp.	Adjunct	Total
Arts & Science	78	13	213	304
Applied Science	108	14	126	248
Other	14	0	2	16

DEPARTMENT	Full Time	Full Time Temp.	Adjunct	Total
Allied Construction	10	0	25	35
Allied Health	25	0	24	49
Automotive Technology	9	2	8	19
Business Information Solutions	11	3	31	45
Drafting & Design	4	1	6	11
Electronic Systems Technology	7	0	3	10
Multi-Modal Transportation	9	3	10	22
Nursing Education	20	5	3	28
Repair & Manufacturing Tech.	7	0	9	16
Tourism, Hospitality & Culinary Arts	6	0	7	13
English & Speech	16	2	28	46
Fine Arts	2	3	5	10
Kinesiology	3	0	10	13
Math & Business Adm.	21	3	85	109
Natural Sciences	14	1	18	33
Reading, Education &	7	1	15	23
Foreign Languages				
Social & Behavioral Sciences	15	3	52	70
Audio-Visual Services	0	0	1	1
Counseling & Guidance	6	0	0	6
Learning Resources	8	0	0	8
Student Development	0	0	1	1

Faculty to Student Ratio
Councelor to Student Petie
Counselor to Student Ratio

Source: FACETH3A FOCEXEC; FACETH3B FOCEXEC



ALAMO COMMUNITY COLLEGE DISTRICT TUITION AND FEES 2002-2003*

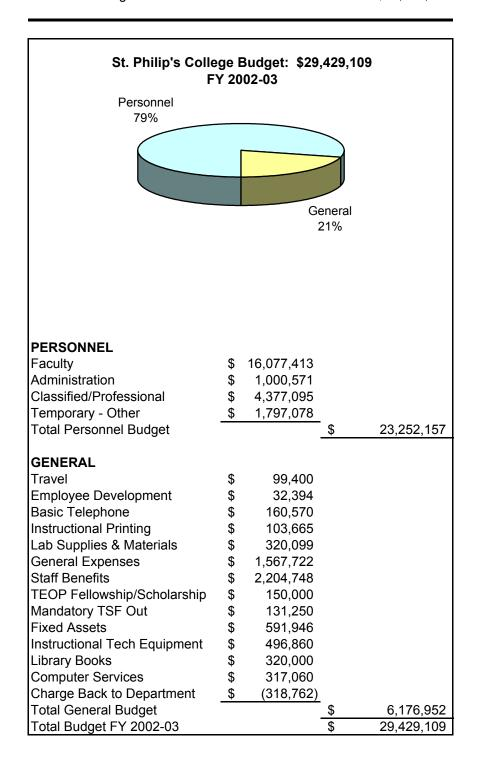
Semester		TEXAS R	SIDENTS	NON-TEXAS RESIDENTS			
Hours	In-Dis	strict	Out-of-	District	& INTERNATIONAL STUDENTS		
Taken	Tuition	General Fee	Tuition	General Fee	Tuition	General Fee	
1-6	\$150.00	\$80.00	\$277.50	\$80.00	\$542.50	\$80.00	
7	210.00	85.00	388.50	85.00	759.50	85.00	
8	240.00	85.00	444.00	85.00	868.00	85.00	
9	270.00	85.00	499.50	85.00	976.50	85.00	
10	300.00	85.00	555.00	85.00	1,085.00	85.00	
11	330.00	85.00	610.50	85.00	1,193.50	85.00	
12	360.00	85.00	666.00	85.00	1,302.00	85.00	
13	390.00	85.00	721.50	85.00	1,410.50	85.00	
14	420.00	85.00	777.00	85.00	1,519.00	85.00	
15	450.00	85.00	832.50	85.00	1,627.50	85.00	
16	480.00	85.00	888.00	85.00	1,736.00	85.00	
17	510.00	85.00	943.50	85.00	1,844.50	85.00	
18	540.00	85.00	999.00	85.00	1,953.00	85.00	
19	570.00	85.00	1,054.50	85.00	2,061.50	85.00	
20	600.00	85.00	1,110.00	85.00	170.00	85.00	
21	630.00	85.00	1,165.50	85.00	2,278.50	85.00	

^{*}As of Fall 2002

BUDGET, 2002-03

College Managed
District Managed

\$39,740,597 \$29,429,109 \$10,311,488





St. Philip's College Planning, Research and Effectiveness Department 1801 Martin Luther King Dr. San Antonio, TX 78203 (210) 531-3369